

# In This Section...

# rededot and Carlon

# Red•Dot® and Carlon® Weatherproof Boxes and Covers and Conduit Bodies

Weatherproof Boxes and Covers and Lighting Products — Overview	 H-2
Weatherproof Covers	
Weatherproof Lampholders	
Weatherproof Fixtures	
Code Keeper® Weatherproof Covers — Overview	
Code Keeper® Weatherproof Covers	
Universal While-In-Use Covers	
Swimming Pool Junction Boxes	H-19
Universal Boxes and Covers	
Weatherproof Covers	H-24–H-27
Round Boxes, Extensions & Covers	
Weatherproof Lampholders	
Outdoor Lighting	H-35–H-48
Vaportight Lighting	
Rigid/Aluminum Conduit Bodies, Gaskets & Covers.	
Mogul Pulling Elbow/Service Entrance Bodies	H-61–H-62
Service Entrance Fittings	H-63
Zinc Concrete Slab Inserts, Elbows & Plugs	

# Thomas@Betts

# **Weatherproof Covers**

# **Weatherproof Boxes and Covers and Lighting Products**

The industry's preferred choice for more than 50 years — Red•Dot® Weatherproof Boxes and Covers withstand the harshest elements and ensure trouble-free installation and performance.



#### **Boxes**

Red • Dot® boxes are made from durable die-cast aluminum and available in single-and double-gang rectangular as well as round configurations — with a variety of hub sizes to meet all needs.



### While-in-Use

Red•Dot® offers a wide variety of both metallic and non-metallic while-in-use covers. All of these covers help ensure that you meet the requirements of the National Electrical Code®.



### **Conduit Bodies**

Red•Dot® offers a large selection of diecast aluminum general purpose conduit bodies in sizes up to 4".



#### **Covers**

Red•Dot® die-cast flip-lid weatherproof covers protect any outdoor receptacle from the elements. Constructed from rugged diecast zinc, these covers will last a lifetime.



#### **D-PAK®**

With a descriptive, easy-to-read label and display-ready packaging, the display packs make it quick and easy to put Red•Dot® out for customers to see.



### Lighting

Red•Dot® has a complete lighting package for both general purpose outdoor lighting as well as decorative garden lights. All lighting products run off line voltage, providing more flexibility and brighter lighting than low-voltage or solar-powered sets, plus no additional transformers are required.



#### **Merchandisers**

With your choice of various stock displays or a customized display to fit your needs, Red • Dot® makes it easy to increase your counter sales.



# **Weatherproof Covers**

## **Universal Non-Metallic Recessed Box** and Cover



T&B's Universal Recessed Box and Cover finally solves the problem of needing a while-in-use cover, but not wanting to have a bulky cover on the outside of your home or building. The universal design means that the cover will accommodate a GFCI, duplex, switch or single receptacle up to %6", making it the perfect choice for all outdoor outlets.

- Horizontal or vertical orientation
- Easily install in new work and old work applications
- Meets NEC® 406.8(B) code requirements
- Lockable cover design for added security using external locking device\*
- Accommodates GFCI, duplex, toggle switch and single receptacles up to \%" when combined with included inserts\*\*
- High-impact UV-resistant polycarbonate cover
- All installation screws included

### **Universal Recessed Box and Cover**





CAT. NO.	DESCRIPTION	STD. CTN.	
CKRU-G8	Gray Box with a Gray Cover, Bulk Packaging	8	
CKRU-WH8	White Box with a White Cover, Bulk Packaging	8	
CKRU-8	Gray Box with a Clear Cover, Bulk Packing	8	

UL Listed.

CSA Certified.



<sup>\*</sup> External locking device (such as a padlock) not supplied.

<sup>\*\*</sup> Cover fits GFCI, the industry's most commonly used receptacle, without the use of inserts.

# **Carlon**<sup>®</sup>

# **Weatherproof Covers**

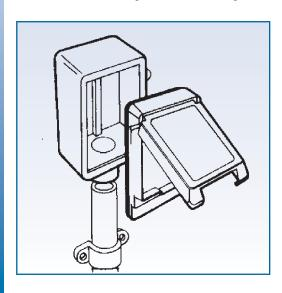
# **Carlon® Non-Metallic Weatherproof Covers**

- UV resistant suitable for outdoor use
- Fits all standard receptacles
- Non-metallic/Noncorrosive
- UL Marine Listed
- CSA Certified



## Installation

· Includes base, cover, gasket and mounting screws



#### **Box Mounting:**

- 1. TURN OFF POWER.
- 2. Place gasket on top of outlet box.
- 3. Attach the device to the box.
- 4. Fasten cover to outlet box.

NOTE: These covers must be mounted in accordance with all local and NEC®/CEC requirements.

## **Device Mounting:**

- 1. TURN OFF POWER.
- 2. Place gasket on top of outlet box.
- 3. Fasten cover to outlet box.
- 4. To ensure a weatherproof seal, use a ¼" minimum bead of RTV-type silicone, neoprene, urethane or polyurethane caulking between gasket and mounting surface.

NOTE: These covers must be mounted in accordance with all local and NEC®/CEC requirements.

# **Carlon**<sup>®</sup>

# Weatherproof Covers

# **Single-Gang — Vertical Mount**



Non-metallic. Won't rust or fade







· Mounts to a box or device

Paintable

· Made in the U.S.A.

### **15-Amp Receptacle**

· For 15-Amp or other single receptacles under 1.375" diameter



CAT. NO.	COLOR	STD. CTN.	STD. WT. (LBS.)
E98SRCN-CAR	Gray	10	2.1

### **50-Amp Receptacle**

• For 50-Amp or other single receptacles under 2.250" diameter



CAT. NO.	COLOR	STD. CTN.	STD. WT. (LBS.)
E98G5FN-CAR	Gray	10	2

### **20-Amp Receptacle**

For 20-Amp or other single receptacles under 1.625" diameter



CAT. NO.	COLOR	STD. CTN.	STD. WT. (LBS.)
E98G20N	Gray	20	4.1

### **Duplex Receptacle**



CAT. NO.	COLOR	STD. CTN.	STD. WT. (LBS.)
E98G5FN-CAR	Gray	10	2

### **30-Amp Receptacle**

• For 30-Amp or other single receptacles under 1.750" diameter



CAT. NO.	COLOR	STD. CTN.	STD. WT. (LBS.)
E98G30N-CAR	Gray	10	2.1

### **GFI Receptacle**

Device opening dimensions: 2.63" H x 1.31" W



CAT. NO.	COLOR	STD. CTN.	STD. WT. (LBS.)
E98GFCN-CAR	Gray	10	2

#### **Circuit Breaker**

 For circuit breaker applications up to 4 single poles. Device opening dimensions: 2.845" H x 2.265" W



CAT. NO.	COLOR	STD. CTN.	STD. WT. (LBS.)
E98GCBN	Gray	20	3.9

#### **Toggle Switch**



CAT. NO.	COLOR	STD. CTN.	STD. WT. (LBS.)
E98TSCN-CAR	Gray	5	1.1

## **Single Switch**



CAT. NO.	COLOR	STD. CTN.	STD. WT. (LBS.)
E98SSCN-CAR	Gray	10	2.1

#### **Blank**

 Fits Carlon® single-gang FS boxes. Supplied with stainless steel mounting screws and gasket



CAT. NO.	COLOR	STD. CTN.	STD. WT. (LBS.)
E980CN-CAR	Gray	12	1.60
E980CM-CAR	White	12	1.60
E980CM-CAR	White	12	1.6

# **Carlon**®

# **Weatherproof Covers**

## **Single-Gang — Horizontal Mount**

### **Duplex Receptacle**



CAT. NO.	COLOR	STD. CTN.	STD. WT. (LBS.)
E98DHGN-CAR	Gray	10	3.9

#### **GFI Horizontal**



CAT. NO.	COLOR	STD. CTN.	STD. WT. (LBS.)
E98GHGN-CAR	Gray	10	1.9

Device opening dimensions: 2.63" W x 1.31" H.

## **Double-Gang**

- · For use in wet/damp locations
- · Mounts to a box or device
- · Non-Metallic. Won't rust or fade
- Paintable

- · Easy to install
- · Made in the U.S.A.

### **Double Duplex**



CAT. NO. COL	.OR CTN.	(LBS.)
E9G2DDN-CAR Gr	ay 10	2.3

## **Combination Toggle/GFI**



CAT. NO.	COLOR	STD. CTN.	STD. WT. (LBS.)
E9G2GTN-CAR	Gray	5	1.3

## **Double Toggle**



CAT. NO.	COLOR	STD. CTN.	STD. WT. (LBS.)
E9G2SSN	Gray	6	3.2

## **Combination Toggle/Duplex Receptacle**



CAT. NO.	COLOR	STD. CTN.	STD. WT. (LBS.)
E9G2DSN-CAR	Gray	10	1.3

#### **Two-Gang**

 Fits Carlon® two-gang FS boxes and other non-metallic and metallic FS boxes. Supplied with stainless steel mounting screws and gasket



CAT. NO.	COLOR	STD. CTN.	STD. WT. (LBS.)
E9802CN-CAR	Gray	10	2.17

# **Carlon**<sup>®</sup>

# Weatherproof Covers

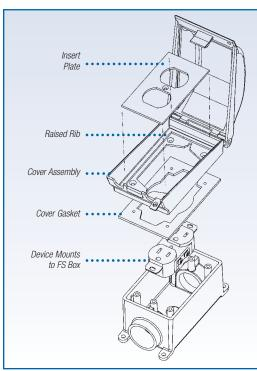
# **Carlon® Non-Metallic In-Use Weatherproof Covers**

- NEMA Type 3R Rated
- Meets NEC® Article 406.8(B) and CEC Subrule 26-702
- UV resistant suitable for outdoor use
- Fits all standard receptacles
- Non-Metallic/Noncorrosive
- UL Listed
- CSA Certified



## Installation

Includes base, cover, device plates, gasket and mounting hardware



## **Box Mounting:**

- 1. TURN OFF POWER.
- 2. Mount electrical device to outlet box.
- 3. Place gasket on top of outlet box.
- 4. Fasten cover to outlet box.
- 5. Secure insert plate to cover.
- Lockable feature drill a <sup>1</sup>/<sub>32</sub>" hole in cover starting point provided.

NOTE: These covers must be mounted in accordance with all local and NEC®/CEC requirements.

# **Carlon**®

# **Weatherproof Covers**

## **Single-Gang**



- Weatherproof while in use
- · Mounts to a box or device
- Paintable LR31146 E42728
- Easy to install
- · Made in the U.S.A.
- · Non-Metallic. Won't rust or fade

## Standard Covers — 2.64" Depth









Vertical Mount

CAT. NO.	COLOR	STD. CTN.	STD. WT. (LBS.)
E9UVGRN2	Gray	12	7.2
E9UVWRN2	White	12	7.2
E9UVCRN2	Clear	12	7.2

### Standard Covers — 2.53" Depth



Inserts:





Horizontal Mount

CAT. NO.	COLOR	STD. CTN.	STD. WT. (LBS.)
E9UHGRN2	Gray	4	2.3
E9UHWRN2	White	4	2.3
E9UHCRN2	Clear	4	2.3

## Deep Covers — 4.14" Depth











Vertical Mount

CAT. NO.	COLOR	STD. CTN.	STD. WT. (LBS.)
E9UDVGRN2	Gray	8	5.9
E9UDVWRN2	White	8	5.9
E9UDVCRN2	Clear	8	5.9

## **Double-Gang**

- · For use in wet/damp locations
- Weatherproof while in use
- · Mounts to a box or device
- · Non-Metallic. Won't rust or fade



- Paintable LR31146 E42728
- Easy to install
- · Made in the U.S.A.

## Standard Covers — 2.64" Depth











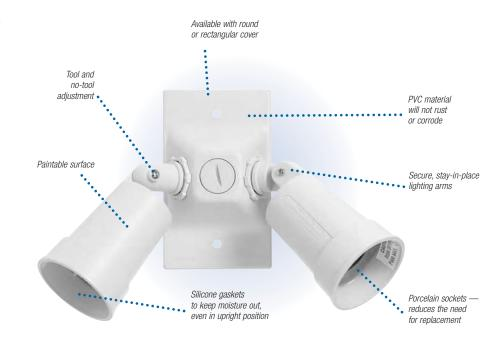
CAT. NO.	COLOR	STD. CTN.	STD. WT. (LBS.)
E9U2GRN2	Gray	6	5.7
E9U2WRN2	White	6	5.7
E9U2CRN2	Clear	6	5.7

# **Carlon**®

# **Weatherproof Lampholders**

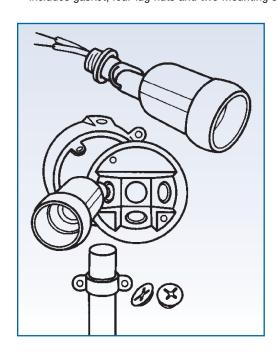
# **Carlon® Non-Metallic Weatherproof Lampholders**

- UV resistant suitable for outdoor use
- Accepts 150-watt max or 300-watt (incandescent only)
- Non-Metallic/ Noncorrosive
- UL and cUL Listed
- Approved for upward use in wet locations



## Installation

· Includes gasket, four lug nuts and two mounting screws



#### **Installation Instructions:**

- 1. Turn off electricity before starting.
- Bring power leads into the outlet box and connect using proper wire nuts or insulation materials.
- Use drill or nail to knock out holes on lampholder cover that align with outlet box. When completed, be sure visual perimeter of weatherproof gasket is even to ensure proper seal.
- Floodlight lampholders can be positioned using two different adjustments. Loosen locknut to turn lampholder assembly to desired position. Tighten locknut. Then depress pushbutton to adjust lampholder to final position.

# Carlon

# **Weatherproof Lampholders**

## **Lampholders**

- · For use in wet/damp locations
- Ideal for residential or commercial applications — security/landscape
- · Mounts to a device box
- · Non-Metallic. Won't rust or fade
- Paintable

- · Easy to install
- Stay-in-place lighting arms







CAT. NO.	COLOR	STD. CTN.	STD. WT. (LBS.)
P8010W-CAR	White	6	3.9



### **Lampholder with Rectangular Cover**



CAT. NO.	COLOR	STD. CTN.	STD. WT. (LBS.)
P8005W-CAR	White	6	3.8

### **No-Tool Lampholder** with Round Cover



CAT. NO.	COLOR	STD. CTN.	STD. WT. (LBS.)
P8060W-CAR	White	6	5.8

### **Covers**





## **Rectangular**

CAT. NO.	COLOR	STD. CTN.	STD. WT. (LBS.)
P7901W-CAR	White	12	.9

#### Round

CAT. NO.	COLOR	STD. CTN.	STD. WT. (LBS.)
P7801W-CAR	White	16	1.6

## **Accessories**



### **No-Tool Lampholder** with Gasket

CAT. NO.	COLOR	STD. CTN.	STD. WT. (LBS.)
P8001W-CAR	White	24	5.5

### **Closure Plugs**



CAT. NO.	COLOR	STD. CTN.	STD. WT. (LBS.)
► P7701W-CAR	White	30	1.3



# **Carlon**®

# **Weatherproof Fixtures**

# **Carlon® Non-Metallic Weatherproof Fixtures**

- · Designed for indoor or outdoor use
- One-piece design with 20.25 cu. in. capacity
- Approved for dwelling
- Acceptable for barn applications
- Junction box approved
- Rated for 60°C field wiring with 150W bulb and tempered glass globe
- Approved for through branch wiring accommodates eight #12 AWG through branch circuit conductors
- UL and cUL Listed
- UL Marine Listed



## Installation

Includes gasket, four lug nuts and two mounting screws



#### **Installation Instructions**

- 1. Disassemble fixture from base.
- 2. Make wire terminations according to the NEC® or local electrical codes.
- 3. Fold fixture wire into fixture base.
- 4. Twist on socket assembly.
- 5. Fixture assembly is ready for lamp and globe installation.

#### NOTE:

- Plastic globes mounted in a VERTICAL POSITION (globe pointing down) can only use a maximum lamp size of 60 watts
- Glass globes mounted in a VERTICAL POSITION can only use a maximum lamp size of 100 watts
- HORIZONTAL mountings have a maximum lamp size of 60 watts
- It is NOT RECOMMENDED to mount plastic globes horizontally for incandescent applications
- Carlon® Weatherproof Fixture Bases and Globes are SOLD SEPARATELY

# **Carlon**<sup>®</sup>

# **Weatherproof Fixtures**

## **Weatherproof Fixture**

- Suitable for use in wet/damp locations
- · Designed for indoor or outdoor use
- · 20.25 cu. in. capacity
- · Easy to install
- Non-Metallic, Won't rust or fade
- One-piece design
- Approved for through branch wiring



E183934



E42728 Where noted by

#### **Base**



CAT. NO.	HUB	STD.	STD. WT.
	Size (in.)	CTN.	(LBS.)
E962E	3/4	6	4.5

## **Weatherproof Lighting Globes**

### **Clear Glass**



CAT. NO.	STD. CTN.	STD. WT. (LBS.)
E960GLB (Clear Glass)	6	6.6

### **Rippled Polycarbonate**



CAT. NO.	STD. CTN.	STD. WT. (LBS.)
E960GFL	6	4.9

#### **Clear Polycarbonate**



CAT. NO.	STD. CTN.	STD. WT. (LBS.)
E960PGL (Clear Plastic)	6	6.6

# **Weatherproof "T" Boxes**

 Carlon® Weatherproof "T" Boxes are for use with non-metallic wiring systems only. Can be used with Carlon® Lampholder

### **Double-Gang "T" Box**

• With three  $\frac{1}{2}$ " and four  $\frac{3}{4}$ " threaded holes. Mounting feet included



CAT. NO.	COLOR	SIZE (IN.)	STD. CTN.	STD. WT. (LBS.)
► *E382DE	Gray	1/2	6	3.6
► *E382DEW	White	1/2	6	3.6

## **Single-Gang "T" Box**

With three ½" threaded holes. Mounting feet included



CAT. NO.	COLOR	SIZE (IN.)	STD. CTN.	STD. WT. (LBS.)
► *E381D-CAR	Gray	1/2	10	2.3
► *E381DW-CAR	White	1/2	6	3.6

#### Round "T" Box

With five ½" threaded holes. Mounting feet included



CAT. NO.	COLOR	SIZE (IN.)	STD. CTN.	STD. WT. (LBS.)
►*E365D-CAR	Gray	1/2	10	1.2
►*E365D-CAR	White	1/2	10	1.2

\*E381D-CAR, E365D-CAR and E382DE are for use with non-metallic wiring systems only.

# Weatherproof Covers

# **Code Keeper® Weatherproof Covers — Overview**

# Wet or Dry, All Outlets Can Go Undercover with Code Keeper®.

#### **Code Keeper® While-In-Use Applications**

Weatherproof Covers are required by the National Electrical Code® anyplace where water may come in contact with electrical outlets when a plug is in use. Code Keeper® covers are also ideal anywhere to prevent accidental disconnects, reduce tampering and to provide a lockable cover that meets OSHA requirements.

### **Suggested Applications:**



**Residential** — holiday and landscape lighting, wells and sump pumps, sprinkler systems, plug-in timers, garages, patios.

**Commercial** — vending machines, car washes, outdoor signs, restaurant kitchens, greenhouses and nurseries, marinas, garages, lumberyards.



**Industrial** — manufacturing areas, food processing, water treatment plants, security cameras, laboratories, washdown areas, loading docks.





#### National Electrical Code® Article 406.8(B):

(1) 15- and 20-Ampere, 125- and 250-Volt receptacles installed outdoors in a wet location shall have an enclosure that is weatherproof whether or not the attachment plug cap is inserted.





The electrical code is the reason you need a wet-location cover, but the reasons to buy Code Keeper® covers are simple: aluminum construction, easy installation with instructions in English, Spanish and French and a lifetime warranty from a manufacturer that has defined reliability in electrical construction materials for more than half of a century.

Cover the code with protection that lasts a lifetime with Code Keeper® covers.

The National Electrical Code® requires you to cover outdoor or other wet-location receptacles any time they are in use to ensure the safety of anyone who may come in contact with them.

Code Keeper® covers are corrosion-resistant, aluminum wet-location covers that meet the requirements of the National Electrical Code® and are backed by a lifetime warranty.

Red•Dot®'s Code Keeper® wet-location cover is NEMA 3R Rated, UL Listed and CSA Certified and meets all the requirements of NEC® Article 406.8(B). Code Keeper® covers are rugged, corrosion-resistant metal construction that provide long-lasting durability and are not subject to cracking or breaking. Made with the same Red•Dot® quality that contractors know and trust, Code Keeper® covers offer a lifetime of use and safety.

# **Weatherproof Covers**

## Code Keeper® While-In-Use Applications.

#### **Applications:**

- · Protects receptacles, switches and plugs for single-gang and two-gang configurations in dry and wet locations
- Provides a lockable cover that complies with OSHA lockout/ tagout requirements
- Prevents accidental equipment disconnects, reduces tampering and deters theft and equipment removal

#### **Features/Benefits:**

- Alloy A360 copper-free\* aluminum provides increased corrosion resistance
- Die-cast, metal construction provides long-lasting durability
- NEMA 3R Rating ensures protection against falling rain, sleet and external ice formation when used with appropriate device boxes
- Clear UL and CSA markings speed approval by inspectors
- Wide range of cover depths and receptacle configurations accommodate almost every common plug and cord size when combined with included adapter plates
- Combination box or device mounting design provides flexibility in installation
- · Trilingual instructions help to make installation easy for everyone

#### **Standard Materials:**

- Covers and Plates: Die-cast aluminum alloy A360 with less than .004 copper content (copper-free)
- · Gaskets: Closed-cell foam

#### Standard Finish:

Powder-coated finish

#### Compliances:

- NEC® Article 406.8(B)
- UL Listed
- CSA Certified



#### **Sample Specifications:**

Cove

 Code Keeper® covers shall comply with NEC® Article 406.8(B) and be die-cast copper-free\* aluminum alloy A360. Covers shall be finished powder-coated paint.

Red • Dot® Catalog No.

\*Less than .004 copper content.

All 15- and 20-Ampere, 125- and 250-Volt receptacles installed outdoors in a wet location must have an enclosure that is weatherproof whether or not the attachment plug is inserted.

Code-Keeper® is required by the National Electrical Code® Article 406.8(B) for unattended in-use plugs in wet locations.

- Die-Cast A360 aluminum alloy (less than .004 copper content)
- NEMA 3R Rating
- Clear UL and CSA markings
- · Wide range of cover depths and receptacle configurations
- Sturdy lockable cover tab complies with ÓSHA lockout/tagout requirements
- Combination box- or device-mount design (for most styles)
- · Powder-coated finish



Sinale-Gana Medium Horizontal



Single-Gang Small Vertical



Single-Gang Medium Vertical



Single-Gang Large Vertical



Two-Gana

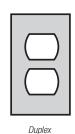
# **Weatherproof Covers**

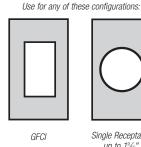
## **Code Keeper® Single-Gang Covers**

### CKSUV — Small Vertical Cover, 21/411 Internal Depth










Use for any of these configurations:



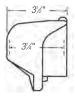


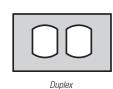
Switch

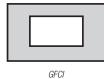
NOTE: Dry-tite® covers packed with gasket and screws.

### CKMU — Medium Horizontal Cover, 21/411 Internal Depth













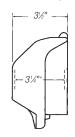
Single Receptacle up to 1%6"

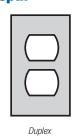
Switch

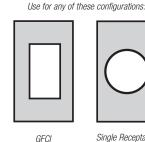
NOTE: Dry-tite® covers packed with gasket and screws.

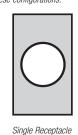
### CKMUV — Medium Vertical Cover, 31/411 Internal Depth












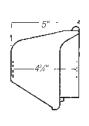
up to 1%6"



NOTE: Dry-tite® covers packed with gasket and screws.

### CKLSVU — Large Vertical Cover, 4¾" Internal Depth







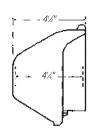
Single Receptacle up to 2.125"

NOTE: Dry-tite® covers packed with gasket and screws.

# **Weatherproof Covers**

## Code Keeper® Two-Gang Covers 2CKU — Regular Cover, 4½" Internal Depth






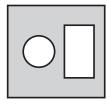
NOTE: Dry-tite® covers packed with gasket and screws.

\* Can be used to cover one receptacle with an oversized wall opening.

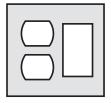
Use for any of these configurations:



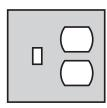
Two-duplex receptacle cover



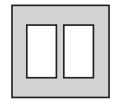
Single up to 1%" and GFCI receptacle cover



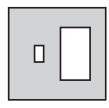
Duplex and GFCI receptacle cover



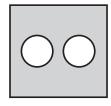
Toggle and duplex receptacle cover



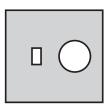
Two-GFCI receptacle cover



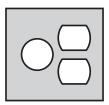
Toggle and GFCI receptacle cover



Two-single up to 1%" receptacle cover



Toggle and single up to 1%" receptacle cover



Single up to 1%" and duplex receptacle cover

# **Weatherproof Covers**

## **Universal Non-Metallic While-In-Use Covers**

T&B's Universal While-In-Use covers keep out moisture and take the hassle and cost out of installation. Single- or two-gang kits accommodate up to eight configurations each, and every cover is designed with a method to secure using an external locking device.\* Perfect for all outdoor outlets including landscape lighting, lawn equipment, pool/hot tub pumps and holiday lighting.

- Saves you time no inserts to slow you down, no labor-intensive cutouts
- Horizontal or vertical orientation
- Meets NEC® 406.8(B) code requirements
- · Lockable cover design for added security using external locking device
- High-impact UV-resistant polycarbonate base construction
- Weatherproof, thermoplastic cover with transparent finish
- · Accommodates GFCI, single and duplex receptacles, toggle switches and single receptacles up to 1.59" diameter
- Mounts to a box or the device. All installation screws included
- Great for retrofit applications. Device holes are keyed, so just back out the existing device screws and slip the cover over previously installed screws



## **Universal Non-Metallic While-In-Use Covers\***





CAT. NO.	DESCRIPTION	STD. CTN.
CKNM	Single-Gang Duplex/GFCI/Switch/Single 1.59 — Horizontal or Vertical — Pad Lockable	6
2CKNM	Two-Gang Duplex/GFCI/Switch/Single 1.59 — Horizontal or Vertical — Pad Lockable	4
CKNMD	Deep Single-Gang Duplex/GFCl/Switch/Single 1.59 — Horizontal or Vertical — Pad Lockable, 4¾" Deep	4
2CKNMD	Deep Two-Gang Duplex/GFCl/Switch/Single 1.59 — Horizontal or Vertical — Pad Lockable, 4¾" Deep	4

UL Listed.

CSA Certified

Cover ships as a vertical GFCI, the industry's most commonly used version.

\* External locking device (such as a padlock) not supplied.

**Corporate Office** Tel: 901.252.8000 800.816.7809 Fax: 901.252.1354 **Customer Service** Tel: 800.816.7809 Fax: 800.816.7810

**Technical Services** Tel: 888,862,3289 Fax: 901,252,1321

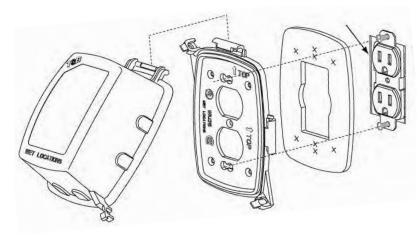
**Tool Services** Tel: 800.284.8665

Thomas@Betts www.tnb.com

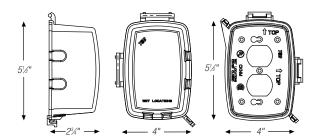
# **Weatherproof Covers**

# Fast and Easy Installation. **Universal While-In-Use Covers (continued)**

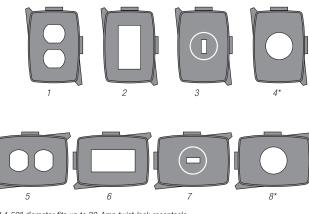
Choose your base plate and secure to the device. Then, snap on the lid and you're done!



### Single-Gang (CKNM) — Dimensions

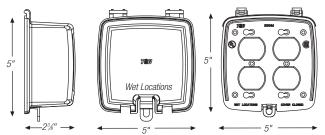


### **Single-Gang Base Options**

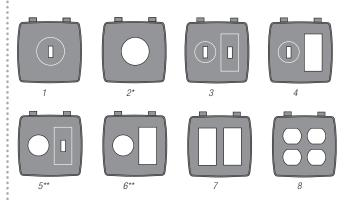


### \* 1.59" diameter fits up to 30-Amp twist-lock receptacle.

## Two-Gang (2CKNM) — Dimensions



#### **Two-Gang Base Options**



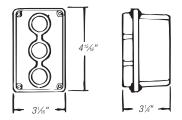
\* 2.125" Diameter \*\* 1.59" Diameter

# **Junction Boxes**

# **Used for Making Wiring Connections to Underwater** Pool Lighting, Line or Low-Voltage.

# **Swimming Pool Junction Boxes**

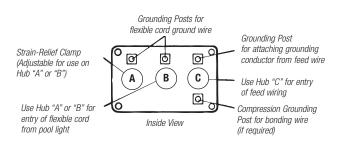
- Black LEXAN® cover, die-cast solid brass base
- · Supplied with brass closure plugs, four ground screws, sealing gasket and mounting hardware
- 31/16" x 43/16" x 31/4" deep

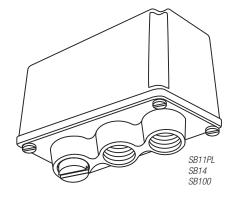












#### **SPJ Series**

CAT. NO.	NO. OF PLUGS	HUB SIZE	STD. CTN.
SPJ-3	3	(2) ½" and (1) 1"	24
SPJ-5	5	(1) 1/2", (2) 3/4" and (2) 1"	24
SPJ-MB	_	Mounting Brackets	24
SPJ-SR	_	Rod	24

#### **SB Series**

CAT. NO.	CUBIC IN.	NO. OF PLUGS	_	ESCRIPTIO DUIT HUB SI B		PA(	CKAGING STD. CTN.
SB11PL	22.0	1	1/2	1/2	1/2	1	10
SB14	22.0	1	3/4	3/4	3/4	1	10
SB100	22.0	1	3/4	1	3/4	1	10

UL Listed E-63648.

Weatherproof.

LEXAN® is a registered trademark of SABIC Innovative Plastics Company.

## **Universal Boxes and Covers**

## **Universal Boxes and Covers**

#### **Applications:**


- Dry-tite<sup>™</sup> boxes and covers protect wiring devices, switches, electronic components and terminal blocks in dry, damp and wet locations
- Accessible wiring chamber provides a convenient location to maintain or change a system, pull conductors and make splices
- · Junction box for branch conduits

#### Features/Benefits:

- Alloy A380 aluminum, certified zinc alloy and stainless steel springs provide increased corrosion resistance
- Die-cast construction and industrial design combine to produce a rugged protective enclosure for devices on many applications
- Clean cover edges provide good gasket sealing
- Precision-cast and machined surfaces permit safer wire pulling
- Clear UL and cubic content markings speed approval by inspectors
- Convenient mounting lugs for a variety of mounting methods
- Securely fastened mounting plates reduce costly call backs

#### **Standard Materials:**

- Boxes: Die-cast aluminum alloy A380
- Cover Plates: Stamped aluminum alloy or certified die-cast zinc alloy ZAMAK 3
- Cover Lids: Certified die-cast zinc alloy ZAMAK 3



#### Standard Finish:

· Powder-coated finish

#### **Compliances:**

- UL Listed. UL File No. E-2969
- Boxes: CSA Certified with factory installed ground screw\*\*
- · Covers: CSA Certified
- Covers suitable for use in wet locations with covers closed
- CCB and CCT series covers suitable for use in wet locations
- Federal Spec. W-C-586
- NEMA 3R Rated

#### **Sample Specifications:**

 Universal device boxes and covers shall be of aluminum alloy A380 and certified zinc alloy. All conduit stops shall be free of rough edges. Covers shall have stainless steel springs. Covers shall be finished with powder-coated paint. Universal device boxes and covers shall be Red • Dot® Catalog No.

\*\* Consult factory for lead time and minimum quantity.



2IH5-1



2CCTS

CCD

Accessible wiring chamber provides a convenient location to pull conductors and make splices in dry, damp or wet locations.

- Maximum cubic capacity
- Securely fastened mounting plates
- Corrosion-resistant materials
- Powder-coated finish
- Ground screw included
- Precision-machined threads
- · Clear UL and cubic volume marking



IH3-1-LM

## **Universal Boxes and Covers**

# **Universal Boxes and Covers**

### **Single-Gang**

	CAT. NO.	HUB SIZE (IN.)	COLOR	OUTLETS
Three Outlets				
	IH3-1	1/2	Silver	Top 1
	IH3-2	3/4	Silver	Bottom 1
	IH3-1-LM●	1/2	Silver	Back 1
1507	IH3-2-LM•	3/4	Silver	TOTAL 3
	D-PAK®			
	DIH3-1-LM•	1/2	Silver	
-1/	DIH3-1-LM-BR		Bronze	
10	DIH3-1-LM-WH	,-	White	
	DIH3-2-LM•	3/4	Silver	
	DIH3-3-LM	1	Silver	
	DINO O LIN	!	Olivoi	
Four Outlets				
	IH4-1	1/2	Silver	Top 2
	IH4-2	3/4	Silver	Bottom 1
2 3	IH4-1-LM●	1/2	Silver	Back 1
0 6	IH4-2-LM•	3/4	Silver	TOTAL 4
	D-PAK®			
(3)	DIH4-1-LM•	1/2	Silver	
	DIH4-1-LM-BR	• ½	Bronze	
	DIH4-1-LM-WH	• ½	White	
	DIH4-2-LM•	3/4	Silver	
Five Outlets				
ive oullets	IH5-1	1/2	Silver	Top 2
	IH5-2	3/4	Silver	Bottom 2
N. W. Company	IH5-1-LM●	1/2	Silver	Back 1
SYG	IH5-2-LM•	3/4	Silver	TOTAL 5
10	D-PAK®			
		1/	Silver	
9 9	DIH5-1-LM• DIH5-2-LM•	½ ¾	Silver	
	DINO-2-LIVI®	74	Slivei	
Five Outlets (2-Si	ide)			
	IH5S2-1●	1/2	Silver	Top 1
	IH5S2-2•	3/4	Silver	Bottom 1
				Side 1
1				Side 1
0				Back 1
9				TOTAL 5
Six Outlets (3-Sia	le)			
,,, ounous (0-010		1/	Cilver	Ton 1
·	IH6S2-1•	1/2	Sliver	[(()()
3	IH6S2-1• IH6S2-2•	½ ¾	Silver Silver	Top 1 Bottom 1
licol.			Silver	Bottom 1 Side 2

NOTE: Raintight when used with appropriate Red • Dot® covers. Boxes supplied with 2 closure plugs and ground screw.

· With mounting lugs

### **Two-Gang**

	CAT. NO.	HUB SIZE (IN.)	OUTLETS
Three Outlets			
~	2IH3-1•	1/2	Top 1
	2IH3-2•	3/4	Bottom 1
A COLOR			Back 1
			TOTAL 3
	D-PAK®		
	D2IH3-1	1/2	
Four Outlets			
/American	2IH4-1•	1/2	Top 2
A Division	2IH4-2•	3/4	Bottom 1
			Back 1
			TOTAL 4
0			
Five Outlets			
A STATE OF THE PARTY OF THE PAR	2IH5-1•	1/2	Top 2
A LOVE	2IH5-2•	3/4	Bottom 2
ARTIC			Back 1
			TOTAL 5
-			
Five Outlets (2-Sig	de)		
7770 0011010 (2 07	2IH5S2-1•	1/2	Top 1
	2IH5S2-2•	3/4	Bottom 1
A COLD			Side 1
E : The			Side 1
			Back 1
			TOTAL 5
Seven Outlets	2IH7-1•	1/2	Ton O
1	2IH7-1•	/2 3/ <sub>4</sub>	Top 3 Bottom 3
Colorado	21117-23	/4	Back 1
1013			TOTAL 7
000			
Seven Outlets (2-	Side)		
SOTON GUNDAS (Z. C	2IH7S2-1•	1/2	Top 2
This	2IH7S2-2•	3/4	Bottom 2
The Party			Side 1
			Side 1
0			Back 1
me 1			TOTAL 7

NOTE: Raintight when used with appropriate Red Dot® covers. Boxes supplied with 2 closure plugs and ground screw.

• With mounting lugs

Corporate Office
Tel: 901.252.8000
800.816.7809
Fax: 901.252.1354

Customer Service
Tel: 800.816.7809
Fax: 800.816.7810

**Technical Services**Tel: 888,862,3289
Fax: 901,252,1321

Back 1
TOTAL 6

**Tool Services**Tel: 800.284.8665

Thomas Betts
www.tnb.com



# **Universal Boxes and Covers**

## **Universal Boxes and Covers**

neeb Roxes	<u> — Sir</u>	igle-Gang	
	CAT. NO.	HUB SIZE (IN.)	OUTLETS
Three Outlets			
	IHD3-1•	1/2	Top 1
ATT TO STATE OF THE PARTY OF TH	IHD3-2•	3/4	Bottom 1
Mey	IHD3-3•	1	Back 1
			TOTAL 3
Four Outlets			
7 1	IHD4-1•	1/2	Top 2
K. J.	IHD4-2•	3/4	Bottom 1
			Back 1
- b			TOTAL 4
Two-Gang Five O	utlets		
	2IHD5-1•	1/2	
1	2IHD5-2•	3/4	Top 2
A CONTRACTOR	2IHD5-3•	1	Bottom 2
			Back 1
			TOTAL 5
Three-Gang Seve	n Outlets		
Attended	3IHD7-2•	3/4	Top 3
VI it is	3IHD7-3•	1	Bottom 3

## Close-Up Plugs — Zinc



CAT. NO.	COLOR	HUB SIZE (IN.)
PLG-1-RD	Silver	1/2
PLG-2-RD	Silver	3/4
PLG-3-RD	Silver	1

Back 1

### **D-PAK®**

CAT. NO.	COLOR	HUB SIZE (IN.)
DPLG-1	Silver	1/2
DPLG-1-BR	Bronze	1/2
DPLG-1-WH	White	1/2
DPLG-2	Silver	3/4

### **Extensions** — Single-Gang

	CAT. NO. HU	B SIZE (IN	.) OUTLETS	DESCRIPTION
No Outlets — 1"	Deep			
	IHE	N/A	0	Extension Ring for One-Gang Box with Gasket and Screws
Four Outlets — 1	1%" Deep			
5	IHE4-1	1/2	Top 2 Bottom 2 TOTAL 4	4-Hole Extension Ring for One-Gang Box with 4 Plugs, Gasket and Screws
Two Outlets, Flan	nged — 1%" i	Deep	Add-On	
	IHEF2-1	1/2	Top 1	2-Hole Flanged Box
	IHEF2-2	3/4	Bottom 1 TOTAL 2	Extension Adapter with 1 Plug Gasket and Screws
Six Outlets, Flang	ged — 1%" D	еер	Add-On	
And the second	IHEF6S2-1	1/2	Top 2	6-Hole Flanged Box
	IHEF6S2-2	3/4	Bottom 2	Extension Adapter
M. P	LTX100-5	1	Side 1	with 4 Plugs,
			TOTAL 6	Gasket and Screws

#### **Two-Gang**

~	CAT. NO.	HUB SIZE (IN.)	OUTLETS	DESCRIPTION
	Deep			
	2IHE	N/A	0	Extension Ring for
				Two-Gang Boxes with
				Gasket and Screws

#### Round

	CAT. NO.	HUB SIZE (IN.)	OUTLETS	DESCRIPTION
Four Outlets —	1%" Deep			
	SE-47	1/2	4	Round Extension with
	SE-48	3/4	4	Gasket and Screws

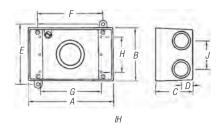
### **Mounting Lugs**

	n.	ſħ.	CAT. NO.	DESCRIPTION
4	J)	<b>U</b>	LM	2 Mounting Lugs with Self-Tapping Screws,
				for LM Boxes Only



# **Universal Boxes and Covers**

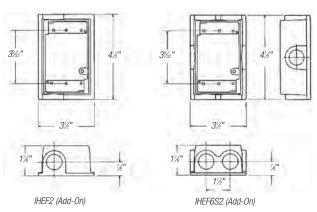




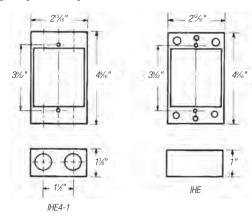
Six-Hole Flanged Box

Extension Adapter

Two-Hole Flanged Box Extension Adapter



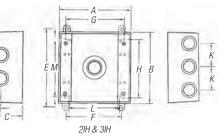
Single-Gang Extension Rings



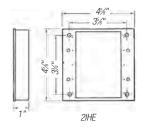
## **Single-Gang Boxes**

	DIMENSIONS (IN.)										
CAT. NO.	HUB SIZE	Α	В	С	D	E	F	G	Н	J	CI
IH-1	1/2	49/16	213/16	2	5/8	_	_	31/4	1%	1½	17.3
IH-2	3/4	$4\frac{9}{16}$	$2^{13}/_{16}$	2	5/8	_	_	31/4	1%	1½	17.0
IH-LM-1	1/2	49/16	213/16	2	5/8	313/16	3½	31/4	1%	1½	17.3
IH-LM-2	3/4	$4\frac{9}{16}$	$2^{13}/_{16}$	2	5/8	$3^{13}/_{16}$	3½	31/4	1%	1½	17.0
IH-S-1	1/2	49/16	213/16	2	5/8	313/16	3½	31/4	1%	1½	17.0
IH-S-2	3/4	$4\frac{9}{16}$	$2^{13}/_{16}$	2	5/8	$3^{13}/_{16}$	3½	31/4	1%	1½	17.0
IHD-1	1/2	49/16	213/16	2 1/8	5/8	$3^{13}/_{16}$	3½	31/4	11//8	1½	24.8
IHD-2	3/4	$4\frac{9}{16}$	$2^{13}/_{16}$	25/8	5/8	$3^{13}/_{16}$	3½	31/4	1%	1½	24.8
IHD-3	1	4%16	213/16	25/8	3/4	313/16	3½	31/4	1%	1½	23.5

Two- and Three-Gang Boxes



Two-Gang Extension Ring



## **Two- and Three-Gang Boxes**

DIMENSIONS (IN.)													
CAT. NO.	Α	В	С	D	Е	F	G	Н	J	K	L	М	CI
2IH3	49/16	45/8	21/16	5/8	5	3½	317/32	3¾	_	_	31/4	31/16	31.8
2IH4	49/16	45/8	21/16	5/8	5	3½	$3^{17}/_{32}$	3¾	1½	_	31/4	31/16	31.8
2IH5	49/16	45/8	21/16	5/8	5	3½	$3^{17}/_{32}$	3¾	1½	_	31/4	31/16	31.8
2IH5S2	49/16	45/8	21/16	5/8	5	3½	$3^{17}/_{32}$	3¾	_	_	31/4	31/16	31.8
2IH7	49/16	45/8	21/16	5/8	5	3½	$3^{17}/_{32}$	3¾	_	1½	31/4	31/16	30.3
2IH7S2	49/16	45/8	21/16	5/8	5	3½	$3^{17}/_{32}$	3¾	1½	_	31/4	31/16	32.0
2IHD5	49/16	45/8	217/32	3/4	5	3½	$3^{17}/_{32}$	3¾	<sup>13</sup> / <sub>16</sub>	_	31/4	31/16	40.3
3IHD7	4%16	67/16	217/32	<b>1</b> ½6	613/16	3½	31/4	5%	_	13/16	31/4	31/16	54.8

Corporate Office
Tel: 901.252.8000
800.816.7809
Fax: 901.252.1354

**Customer Service**Tel: 800.816.7809
Fax: 800.816.7810

**Technical Services**Tel: 888.862.3289
Fax: 901.252.1321

**Tool Services**Tel: 800.284.8665

Thomas Betts

www.tnb.com

# **Weatherproof Covers**

# Universal Design Installs in Both Horizontal and Vertical Applications.

# **Universal Flip-Lid Weatherproof Cover**





New Red•Dot® Universal Flip-Lid Weatherproof Covers save you time and money by reducing the number of items you have to inventory to complete a job. Capable of mounting either vertically or horizontally, the covers provide added versatility with innovative adapter plates to support all of the most common installation configurations — 12 with the single-gang cover and 25 with the 2-gang cover. Choose from silver, bronze or white covers.

#### **Features:**

- Included adapter plates offer 12 installation options with single-gang cover and 25 installation options with 2-gang cover
- Keyhole openings on back enable easy installation on an existing outlet
- · Durable, die-cast zinc-alloy construction
- Suitable for use in wet locations with cover closed
- Available in silver, bronze and white
- · Lockable for security when not in use
- · Easy access to outlet with 130° opening
- Preconfigured for GFCI the industry's most common outdoor application

Includes Two Adapter Plates, Single Receptacle up to 1%6"

# Accommodates Multiple Outlet Configurations (outlets not included).







Single Receptacle Switch

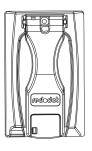
SW

## Universal Flip-Lid Weatherproof Covers



CAT. NO.	DESCRIPTION	STD. CTN.
CCU	Single-Gang Cover (installs vertically or horizontally) — Silver	50
DCCU	D-PAK® — Silver	25
DCCU-BR	D-PAK <sup>®</sup> — Bronze	25
DCCU-WH	D-PAK® — White	25
2CCU	2-Gang Cover — Silver	10
2CCU-BR	2-Gang Cover — Bronze	10
2CCU-WH	2-Gang Cover — White	10





# **Weatherproof Covers**



CAT. NO.	COLOR	DESCRIPTION			
Duplex Rece	eptacle (	Cover, Horizontal			
CCD	Silver	Device Mount			
CCD-L	Silver	Device Mount with Lock Option			
CCD-FS	Silver	Box Mount			
WR81-CN	Natural	Cover, Stay-Open Lid			
WRH80-C	Gray	Cover, Self-Closing Lids			
D-PAK®					
DCCD-P	Silver	Plastic Device Mount			
DCCD	Silver	Device Mount			
DCCD-BR	Bronze	Device Mount			
DCCD-WH	White	Device Mount			
DCCDS0	Silver	Device Mount, Stay Open			
DCCDSO-BR	Bronze	Device Mount, Stay Open			
DCCDSO-WH	White	Device Mount, Stay Open			
Duplex Receptacle Cover, Vertical					



CCDV







CCGV

DOOD! DI	DIVIIZO	DOVIGO IVIOUNE
DCCDV-WH	White	Device Mount
GFCI Recep	tacle Cov	er, Horizontal
CCG	Silver	Device Mount
CCG-FS	Silver	Box Mount
D-PAK®		
DCCG	Silver	Device Mount
DCCG-BR	Bronze	Device Mount
DCCG-WH	White	Device Mount
GFCI Recep	tacle Cov	er, Vertical
CCGV	Silver	Device Mount
CCGV-L	Silver	Device Mount with Lock Option
D-PAK®		
DCCGV	Silver	Device Mount
DCCGV-BR	Bronze	Device Mount
DCCGV-WH	White	Device Mount







CCSV-TL



CCMB



CCT-1

CAT. NO.	COLOR	DESCRIPTION			
Single Red	ceptacle Co	over, Horizontal —			
1.485" Dia	ameter Ope	ening			
CCS	Silver	Device Mount			
Single Receptacle Cover, Vertical —					
1.59" Diai	neter Oper	ning			
CCSV	Silver	Device Mount			
CCSV-L	Silver	Device Mount with Lock Option			
CCP0	Silver	Power Outlet Cover with 2.156"			
		Diameter Opening, Box Mount			
CCPO-L	Silver	Box Mount with Lock Option			
Single Rea	centacle Co	over Vertical — 1 59" Onening			

Motor Base Plug and Cover, Horizontal						
CCSV-TL	Silver	Device Mount I	ntegral Lo	ocking Hasp		
Single Rece	eptacie G	over, verticai –	- 1.59"	upening		

		,
CCMB	Silver	Device Mount 15A, 125V
		Motor Base Plug

Switch	Cover Unly	
CCT	Silver	Γ

CCT	Silver	Device Mount Switch Cover Only,
		Packed with Spacers and Screws

Switch Cover with Switch

CCT-1	Silver	Single-Pole 15A, 125V	
CCT-1-20	Silver	Single-Pole 20A, 120-277V	
SW20-2	Silver	Double-Pole 20A, 120-277V	
		All with Spacers and Screws	
CCT-3	Silver	3-Way Switch 15A, 125V	

NOTE: Raintight when used with appropriate Red Dot boxes.

SW1	Silver	One-Gang Cover with 10A, 125V
		Single-Pole Switch
SW2	Silver	One-Gang Cover with 10A, 125V Double-Pole Switch
SW20-1/710	Silver	One-Gang Cover with 20A, 102/277V Single-Pole Switch (special oil- and gas-resistant gasket)
SW20-2	Silver	One-Gang Cover with 20A, 102/277V Double-Pole Switch
SW20-2/710	Silver	One-Gang Cover with 20A, 102/277V Double-Pole Switch (special oil- and gas-resistant gasket)

UL Listed E-18407. CSA Certified LR-18685.

NOTE: All covers packed with gasket and screws.





## **Single-Gang Gaskets**

CAT. NO.	COLOR	DESCRIPTION
CCK	Black	Neoprene
CCSK	Black	Neoprene

# **Weatherproof Covers**

## **Two-Gang Device Covers**

	CAT. NO.	DESCRIPTION
Two-Duplex Receptacle Cover		
-	2CCD	Device Mount
	2CCD-L	Device Mount with Lock Option
	WR281-CBR	Cover, Self-Closing Lid:
	WR281-C-WH	Cover, Self-Closing Lid:
Two-GFCI Receptacle Cover		
	2CCG	Device Mount

One Duplex and One GFCI Receptacle Cov
--

	-	-	
			100 m
10			THIS.
4.3			WIII)
	200		100

2CCDG Device Mount

#### Two-Single Receptacle Cover — 1.485" Diameter Opening

evice Mount rith Lock Option

#### One Single Receptacle and One Duplex Receptacle Cover — 1.485" Diameter Opening



2CCSD Device Mount

#### Single Receptacle and One GFCI Receptacle Cover — 1.485" Diameter Opening

 •	
2CCSG	Device Mount
2CCSG-L	Device Mount with Lock Option
WR74-81-C	Cover, Self-Closing Lids, Opening Diameter
	aparing Limited

	GAI. NO.	DESCRIPTION
Double Switch Cover		



Cover Only, Packed
vith Spacers
Cover with Two Single-Pole 15A, 125V Switches and Spacers

CAT. NO.	DESCRIPTION
eptacle Cover	
2CCTD	Cover Only, Packed with Spacers
2CCTD-1	Cover with One Switch Single-Pole 15A, 125V and One Duplex Receptacle and Spacers
	eptacle Cover 2CCTD

#### Switch and One GFCI Receptacle Cover



**2CCTG Device Mount Cover** Only with Spacers

NOTE: Raintight when used with appropriate Red Dot boxes. All covers packed with gasket and screws.

## **Blank Covers**

	CAT. NO.	COLOR	DESCRIPTION
Single-Gang			
	CCB	Silver	Device Mount
•	CCB-FS	Silver	Box Mount
	D-PAK®		
	DCCB	Silver	Device Mount
0	DCCB-BR	Bronze	Device Mount
	DCCB-WH	White	Device Mount

#### Two-Gang



2CCB	Silver	Device Mount	
2CCB-FS	Silver	Box Mount	
D-PAK®			
2 /////			
D2CCB	Silver	Device Mount	

#### Three-Gang

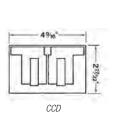


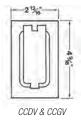
3CCB Silver Box Mount

NOTE: Raintight when used with appropriate Red • Dot® boxes. All covers packed with gasket and screws.

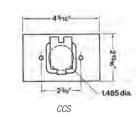
# **Weatherproof Covers**

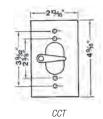
## **Single-Gang Covers**

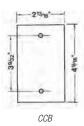


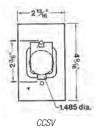


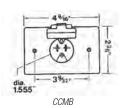


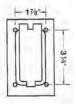






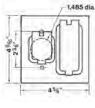




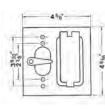


Typical FS Mount Hole Pattern

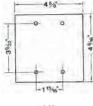
## **Two- and Three-Gang Covers**



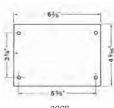
2CCSD & 2CCSG



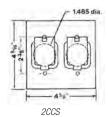
2CCTD



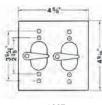
2CCB



3ССВ



2CCD & 2CCG



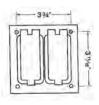
2CCT



2CCTS



2CCTG-FS



Typical FS Mount Hole Pattern

# Round Boxes, Extensions and Covers

# **Round Boxes, Extensions and Covers**

#### **Applications:**

- · Junction for branch conduits
- Spacious, accessible wiring chamber provides a convenient location to maintain or change a system, pull conductors and make splices

#### Features/Benefits:

- Copper-free\* aluminum provides increased corrosion resistance
- Precision-cast and machined surfaces permit safer wire pulling
- · Clean cover edges provide good gasket sealing
- Precision NPT threads enable trouble-free field installation for rigid, IMC or EMT conduit
- Deep-slotted stainless steel cover screws for faster installation
- Clear UL and cubic content markings speed approval by inspectors

#### **Standard Materials:**

- S Boxes: Die-cast aluminum alloy A380
- SS-B Cover: Stamped aluminum
- · Gaskets: Composition

#### **Standard Finish:**

· Powder-coated finish

#### **Compliances:**

- UL Listed
- Federal Spec. W-C-586B

#### **Sample Specifications:**

 Outlet boxes and covers shall be die-cast copper-free\* aluminum alloy A380 ("S"). Outlet boxes and covers shall be finished with powder-coated paint

Outlet boxes and covers shall be Red•Dot<sup>®</sup>.

Catalog No. \_\_\_\_\_

\* Less than .004 copper content.

\*\* S Boxes — Die-cast aluminum alloy A380.





### **Boxes**

CAT. NO.	COLOR	HUB SIZE (IN.)	DESCRIPTION				
Five Outlets, 41/4" Diameter							
S-47	Silver	1/2	5 Outlets, Cast				
S-47-CFB	Silver	1/2	Ceiling Fan Box and Cover Rated for 50 lb. Fixture or 35 lb. Fan				
S-48	Silver	3/4	Mounting Lugs, 4 Closure Plugs				
S-48-CFB	Silver	3/4	Ceiling Fan Box and Cover Rated for 50 lb. Fixture or 35 lb. Fan				
D-PAK®							
DS-47	Silver	1/2					
DS-47-BR	Bronze	1/2					
DS-47-WH	White	1/2					
DS-48	Silver	3/4					
DS-48-BR	Bronze	3/4					
DS-48-WH	White	3/4					
DS-47-B		1/2	With Blank Cover				
DS-48-B		3/4	With Blank Cover				
Seven Outle	ets, 41/8" L	Diameter					
S-71	Silver	1/2	7 Outlets, Cast Mounting Lugs, 4 Closure Plugs				

# **4½<sup>11</sup> Round Extensions**



CAT. NO.	COLOR I	IUB SIZE (IN.)	DESCRIPTION
Four Outle	ets, 41%" Dian	neter, 1%" De	ер
SE-47	Silver	1/2	4 Outlets
SE-48	Silver	3/4	4 Closure Plugs, Gasket and Screws

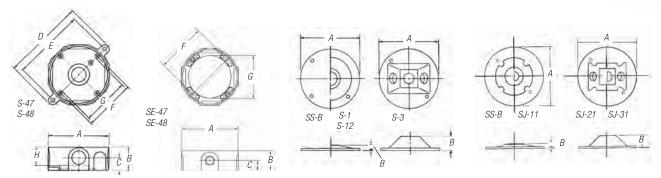
NOTE: Boxes are Raintight when used with appropriate Red Dot boxes.

All covers packed with gasket and screws.

Fax: 901.252.1354

# Round Boxes, Extensions and Covers

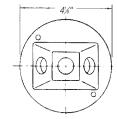
## **Outlet Boxes, Extensions**



	DIMENSIONS (IN.)									
CAT. NO.	HUB SIZE	Α	В	С	D	E	F	G	Н	CI
S-47	1/2	41//8	1%	3/4	5%16	415/16	31/2	31/8	11/4	17.0
SE-47	1/2	41/8	15/8	<b>1</b> ½16	_	_	3½	31/16	_	18.3
S-71	1/2	41/8	15/8	3/4	51/16	415/16	3½	31/8	11/4	16.3
S-48	3/4	41/8	15/8	%	5%16	415/16	31/2	31//8	11/4	17.0
SE-48	3/4	41/8	15/8	13/16	_	_	3½	31/16	_	18.3
SS-B	_	41/8	3/64	_	_	_	_	_	_	_
S-1	1/2	41/8	1⅓	_	_	_	_	_	_	_
S-12	3/4	41/8	3/8	_	_	_	_	_	_	_
S-3	1/2	41/8	11/16	_	_	_	_	_	_	_
SS-B	_	41/2	3/8	_	_	_	_	_	_	_
SJ-11	1/2	4½	3/8	_	_	_	_	_	_	_
SJ-21	1/2	41/2	1	_	_	_	_	_	_	_
SJ-31	1/2	41/2	1	_	_	_	_	_	_	_

## **Round Lampholder Covers**

- · Heavy-duty die-cast construction
- Powder-coat finish in silver gray, bronze or white
- Three-hole cover is supplied with a ½" closure plug
- Supplied with sealing gasket and cover screw



CAT. NO.	NO. OF OUTLET HOLES	FINISH	STD. CTN.
S-1-RD	1	Silver Gray	25
DSS-1-BR	1	Bronze	25
DSS-1-WH	1	White	25
Y2-PL	2	Silver Gray	25
S-3-RD	3	Silver Gray	25
DSS-3-BR	3	Bronze	25
DSS-3-WH	3	White	25



CSA Certified LR-18685.

## **Round Blank Covers**



CAT. NO.	COLOR	DESCRIPTION
41/4" Diameter		
SS-B	Silver	Weatherproof Cover with Gasket and Screws
5" Diameter		
CCRSB	White	Mounting Holes 23/4" on Center (not raintight)
CCRB	White	Mounting Holes 3½" on Center (not raintight)
D-PAK®		
DCCRB	White	_

NOTE: Boxes are raintight when used with appropriate Red • Dot® boxes.

All covers packed with gasket and screws.

Corporate Office
Tel: 901.252.8000
800.816.7809
Fax: 901.252.1354

Customer Service
Tel: 800.816.7809
Fax: 800.816.7810

**Technical Services**Tel: 888.862.3289
Fax: 901.252.1321

Tool Services
Tel: 800,284,8665

Thomas Betts

www.tnb.com

# **Weatherproof Lampholders**

# **Lampholders, Garden Lights and Accessories**

#### **Applications:**

- Security and general outdoor lighting fixture for residential and commercial applications
- Accent lighting fixture for highlighting outdoor signs and architectural details
- Compact outdoor lighting fixture which can be mounted easily in most places and can be aimed in any direction

#### Features/Benefits:

- Clean lines and precision manufacturing result in a fixture which will enhance any application
- High-quality replaceable porcelain socket with hightemperature leads enables easy field maintenance
- Positive-locking mounting arm keeps fixture in aimed position to reduce costly call-backs
- Ground screw boss in arm

#### **Standard Materials:**

- Fixture: Certified die-cast zinc alloy ZAMAK 3
- Gasket: Heat-resistant composition or high-temperature silicone
- · Socket: Center contact, porcelain, medium base

#### **Standard Finish:**

- Powder-coated finish
- Chrome-plated zinc

#### **Compliances:**

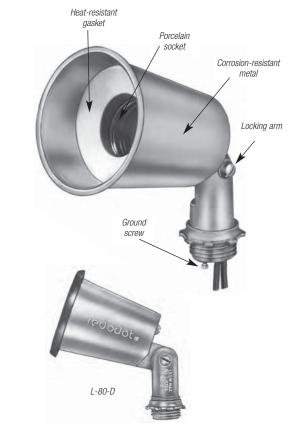
- UL Listed
- Suitable for use in wet locations

#### **Sample Specifications:**

Lampholders shall be certified die-cast zinc alloy ZAMAK 3. Lampholder will have positive-locking mounting arm and replaceable socket. Fixture shall be Red • Dot® Dry-tite®.

Catalog No. \_\_\_\_\_for use with \_\_\_\_\_

incandescent lamp.









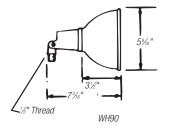
# **Weatherproof Lampholders**

Use with Medium-Base Par Lamps to 150 Watts.

## **Lampholders and Assemblies**

### **Hooded Lampholders**





- Heavy-duty die-cast zinc lampholder
- · Corrosion-resistant aluminum hood
- · Factory provided with a 3-wire, 8" prestripped lead

CAT. NO.	DESCRIPTION	STD. CTN.
WH90	Silver Gray, 5½" Diameter Hood	6

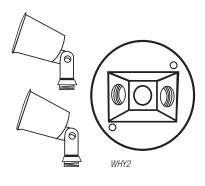
### **Universal Lampholders**

- · Heavy-duty die-cast zinc construction
- · Supplied with captive lamp sealing gasket
- Current-carrying components are copper or copper-alloy materials and sockets are porcelain
- · Factory provided with a 2-wire, 8" prestripped lead
- Swivel arm has grounding boss
- · Ground screw supplied

CAT. NO.	DESCRIPTION	COLOR	STD. CTN.
WHG-1	Weathershed Series with	Silver gray	36
	Heat-Resistant Sealing Gasket		
WHUP-1	Inside Gasket and Ground Screw	"Natural" color	36

UL Listed E-42680

## **Lampholder Assemblies**



- · Heavy-duty die-cast zinc construction
- · Powder-coat finish in silver gray
- · Completely factory assembled and factory prewired
- Surface mount to any 3" or 4" round outdoor box or flush mount to existing box

CAT. NO.	DESCRIPTION	STD. CTN.			
WHY2	Two Silver Lamps, Silver-Gray Cover	5			
III Listed F-42680					

UL Listed E-42680

#### **Gasket**



CAT. NO.	DESCRIPTION	STD. CTN.
G1	Heat-Resistant Sealing Gasket	100

#### **Adapters**

- · Heavy-duty die cast construction
- Natural cast finish



CAT. NO.	DESCRIPTION	STD. CTN.			
AD11-2	"Y" Adapter — Converts One Outlet to Two — ½" Threads	10			
UL Listed E-51763.					

Corporate Office
Tel: 901.252.8000
800.816.7809
Fax: 901.252.1354

Customer Service
Tel: 800.816.7809
Fax: 800.816,7810

**Technical Services**Tel: 888.862.3289
Fax: 901.252.1321

Tool Services
Tel: 800.284.8665

Thomas Betts
www.tnb.com

# **Weatherproof Lampholders**

## **Round Lampholder Covers**

#### **Standard Covers**







CAT. NO.	COLOR	HUB SIZE (IN.)	DESCRIPTION				
Gasket and Screws, 4%" Diameter							
S-1-RD	Silver	1/2	One Tapped Hole				
S-12	Silver	3/4	One Tapped Hole				
S-3-RD	Silver	1/2	Three Tapped Holes				
D-PAK®							
DSS-1	Silver	1/2	One Tapped Hole				
DSS-1-BR	Bronze	1/2	One Tapped Hole				
DSS-1-WH	White	1/2	One Tapped Hole				
DSS-3	Silver	1/2	Three Tapped Holes				
DSS-3-BR	Bronze	1/2	Three Tapped Holes				
DSS-3-WH	White	1/2	Three Tapped Holes				
9621E			Universal Gasket				

#### **Jumbo Covers**







 CAT. NO.
 COLOR
 HUB SIZE (IN.)
 DESCRIPTION

 Gasket and Screws, 4½" Diameter

 SJ-11
 Silver
 ½
 One Tapped Hole

 SJ-21
 Silver
 ½
 Two Tapped Holes

 SJ-31
 Silver
 ½
 Three Tapped Holes

NOTE: Boxes are raintight when used with appropriate Red • Dot® boxes.

All covers packed with gasket and screws.

## **Single-Gang Lampholder Covers**







LC-11

LC-21

LC-31

CAT. NO.	CAT. NO.	COLOR	SIZE (IN.)	DESCRIPTION
Standard (213/16" x 41/2")	Jumbo (3½" x 5½")			
LC-11	LF11	_	1/2	One-Hole Device Mount
LC-21	_	_	1/2	Two-Hole Device Mount
LC-31	LF31	_	1/2	Three-Hole Device Mount
D-PAK®				
DLC-31	_	Silver	1/2	Three-Hole Device Mount
DLC-31-BR	_	Bronze	1/2	Three-Hole Device Mount
DLC-31-WH	_	White	1/2	Three-Hole Device Mount

# Weatherproof Lampholders

## **Lampholders, Die-Cast Zinc Zamak 3**



CAT. NO.	COLOR	LAMP MAX.	DESCRIPTION
Standard			
L-80	Silver	150W • PAR 38 or R40	Inside Gasket and Ground Screw
WHUP-1	Natural	150W • PAR 38 or R40	Inside Gasket and Ground Screw
D-PAK®			
DL-80	Silver	_	_
DL-80-BR	Bronze	_	_
DL-80-WH	White	_	_
Gasketed			
L-80-D	Silver	150W• PAR 38 or R40	Heavy-Duty Slip-On Gasket and Ground Screw
Deep-Shield	ded		
L-800	_	150W • PAR 38 or R40	Inside Gasket and Ground Screw
Wireguard			
LG-80	_	_	Mounts to L-80 Series Lampholder

### **Decorative Floodlight**



CAT. NO.	COLOR	LAMP MAX.	DESCRIPTION
2L80D2	White	150W• PAR 38	Two Lampholders Round Cover, or R40 Inside Ground Screws
D-PAK®			
D2L80S3	Silver	_	_

# **Spike Lights Portable Mount**

#### For use with 150-Watt Lamp

- · Lampholders are heavy-duty die-cast construction
- · Lampholders have powder-coat green finish
- Current-carrying components are copper or copper alloy and sockets are porcelain
- · Factory wired

CAT. NO.	DESCRIPTION	STD. CTN.
B660GR	Spike Light with 6' Cord	16

UL Listed E-42680.

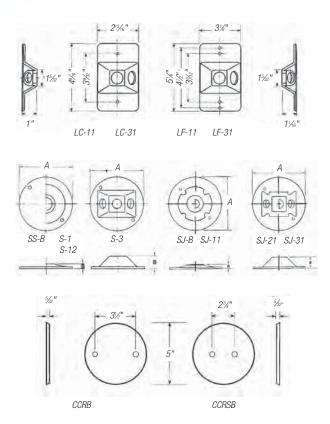
### **Portable Spotlights**

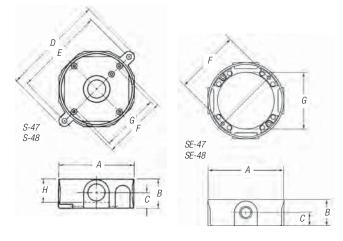


CAT. NO.	COLOR	LAMP MAX.	DESCRIPTION
K702	Silver	150W● PAR 38 or R40	Standard Lampholder, Ground Spike, Wall Bracket, Gasket and Screws
K780	Silver	150W● PAR 38 or R40	Deep-Shielded Lampholder, Ground Spike, Wall Bracket, Gasket and Screws
K780BR	Bronze	150W● PAR 38 or R40	Standard Lampholder, Ground Spike, Wall Bracket, Gasket and Screws

# **Weatherproof Lampholders**

## **Dimensions in Inches**

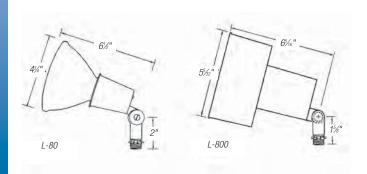


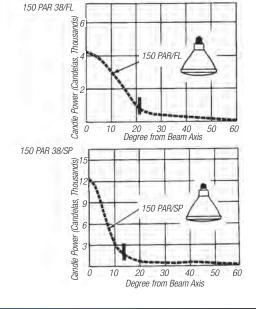


	DIMENSIONS (IN.)									
CAT. NO.	HUB SIZE	Α	В	C	D	E	F	G	Н	CI
S-47	1/2	41/8	1%	3/4	5%16	415/16	3½	31/8	11/4	16.0
SE-47	1/2	41/8	1%	1	_	_	3½	31/16	_	18.3
S-71	1/2	41/8	1%	3/4	5%	$4^{15}/_{16}$	3½	31/8	11/4	16.0
S-48	3/4	41/8	1%	7/8	51/16	$4^{15}/_{16}$	3½	31/8	11/4	16.0
SE-48	3/4	41/8	1%	13/16	_	_	3½	31/16	_	18.3
SS-B	_	41/8	3/64	_	_	_	_	_	_	_
S-1	1/2	41/8	3/8	_	_	_	_	_	_	_
S-12	3/4	41/8	3/8	_	_	_	_	_	_	_
S-3	1/2	41/8	1	_	_	_	_	_	_	_
SJ-B	_	41/2	3/8	_	_	_	_	_	_	_
SJ-11	1/2	41/2	3/8	_	_	_	_	_	_	_
SJ-21	1/2	$4\frac{1}{2}$	1	_	_	_	_	_	_	_
SJ-31	1/2	41/2	1	_	_	_	_	_	_	_

## **Photometrics**

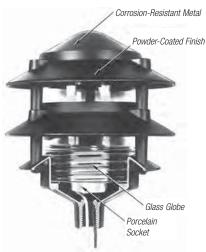
Photometrics are strictly a function of the lamp used.





# **Outdoor Lighting**

# **SiteLight® Landscape Lights**



#### **Applications:**

- · Lighting for walkways, paths or driveways
- · Accent lighting for garden and terrace areas
- Ground-level security lighting

#### Features/Benefits:

- Certified zinc alloy provides increased corrosion resistance
- High-quality replaceable porcelain socket with hightemperature leads enables easy field maintenance

#### **Standard Materials:**

- Fixture: Die-cast zinc alloy ZAMAK 3
- Globe: Lime crystal glass
- Socket: Center contact, porcelain, medium base

#### Standard Finish:

- · Green powder-coated finish
- · Bronze powder-coated finish

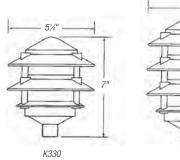
#### **Compliances:**

- UL Listed
- Suitable for use in wet locations

#### **Sample Specifications:**

 Fixture shall be certified die-cast zinc alloy ZAMAK 3, socket shall be porcelain, center contact and replaceable, socket shall have extended leads for easy wiring, fixture shall be Red • Dot® Dry-tite®

Catalog No.



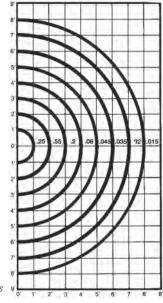


#### **Photometrics:**

Based on lamp center 24" above ground

Based on 100-Watt A-19 inside-frosted 1750-lumen lamp. For other wattage see table below.

Wattage	Multiplier
100	1.0
75	.68
60	.44
50	.27
40	.26
25	.13



Iso Foot Candles

#### **Three Tier**



CAT. NO.	COLOR	LAMP MAX.	DESCRIPTION
K330	Green	75W∙	12" Extended
K330BR	Bronze		Leads, Gasket and Ground
VGL-075			Screw Globe

#### **Four Tier**



CAT. NO.	COLOR	LAMP MAX.	DESCRIPTION
K440	Green	100W●	12" Extended
K440BR	Bronze		Leads, Gasket and Ground
VGL-01			Screw Globe
NOTE: Lam	not include	d	

**Corporate Office** Tel: 901.252.8000 800.816.7809 Fax: 901.252.1354 **Customer Service** Tel: 800.816.7809 Fax: 800.816.7810

**Technical Services** Tel: 888,862,3289 Fax: 901,252,1321

**Tool Services** Tel: 800.284.8665

Thomas@Betts www.tnb.com

# **Outdoor Lighting**

# Step Up to SiteLight® Line Voltage Outdoor Lighting.

#### **Planning your Outdoor Lighting**

On graph paper, outline your home and grounds. Indicate key features you wish to highlight such as stairways, statuary, shrubbery or flowering plants. SiteLight Spot Lights and Swivel Lights provide focused illumination to showcase these areas.

The diagrams below show how you can achieve three special lighting effects with SiteLight® Spot Lights and Swivel Lights.



from side or bottom to show texture



Uplighting from below makes details stand out



Silhouettina from behind provides drama

For decks, Post Sconce Lights mounted on deck posts provide glare-free perimeter lighting and mid-stair lighting. Post Top Lights are ideal for lighting stairs and rails.

Use SiteLight® Path Lights and Swivel Lights for pathways, driveways and general garden lighting. The chart below will help you determine fixture spacing.

BRIGHT & EVEN	MEDIUM DAPPLED	SOFT MOOD
8'-10'	12'-18'	Over 20'

SiteLights® are permanent, all-metal fixtures guaranteed for a lifetime.

## **SiteLight® Line Voltage Outdoor Lighting**

For outdoor lighting, nothing compares to the full power (120V) and beauty of SiteLight®. SiteLight® uses regular household voltage and standard bulbs that are readily available. There are no expensive transformers to purchase or replace. With SiteLight®, you can add fixtures when and where you want them and still enjoy lighting that is up to five times brighter than low-voltage.

Use SiteLight® to highlight gardens, statuary, shrubbery and to effectively light decks, stairs, pathways, pools and driveways. SiteLight® meets every outdoor lighting need...from soft, indirect deck lighting, to brilliant, focused spot lighting. Use SiteLight® to beautify your property while enhancing safety and security.

Step up to SiteLight® line voltage outdoor lighting and add permanent value to your home.



#### Compare SiteLight® to Low-Voltage Sets

- SiteLight® is up to five times brighter than low-voltage more light with fewer fixtures than with low-voltage sets
- SiteLight® gives you flexibility in spacing, the number of fixtures and the length-of-run. Light where you need it low-voltage sets have a fixed limit on length-of-run and the number of fixtures
- SiteLight® uses regular household current no expensive low-voltage transformer to purchase or replace
- SiteLight® uses readily available, standard bulbs lowvoltage bulbs are often found only where sets are sold
- SiteLight® lets you add on fixtures by tapping into run — low-voltage sets will generate even less light if transformers are at capacity

#### SiteLight® Meets Every Outdoor Lighting Need

- From soft, indirect deck lighting to brilliant, focused spot lighting, use SiteLight® to beautify any property while enhancing safety and security
- Lighting for walkways, pathways and driveways
- Stairway, perimeter and task lighting for decks
- Accent and ambient lighting for pool/patio and garden areas
- Highlighting to emphasize landscape details or specific objects
- Ground-level safety/security lighting to illuminate dark areas

# red dot. *and Carlon Weatherproof Boxes, Covers and Conduit Bodie*

# **Outdoor Lighting**

# We've Made Installation Easy.

Everything you need is included in the SiteLight® Kit, except a bulb, supply cable and tools (screwdriver, wire strippers, etc.). Only three connections are required to wire each fixture to the supply cable. With SiteLight's PVC in-ground mounting tube, there is no need to pour concrete to secure the fixtures. Just position the tube and pack dirt around it. Attach your SiteLight® to the mounting tube and your installation is complete.

SiteLights® are designed for a lifetime of trouble-free use. SiteLight® is high-quality, permanent lighting built to add value and beauty to your home.



- Lighting for walkways, pathways and driveways
- Stairway, perimeter and task lighting for decks
- Accent and ambient lighting for pool/patio and garden areas
- Highlighting to emphasize landscape details or specific objects
- Ground-level safety/security lighting to illuminate dark areas

#### Features/Benefits:

- Copper-free\* aluminum construction provides increased corrosion resistance
- Sturdy die-cast aluminum construction provides durability
- Architectural bronze color blends into landscape and deck areas
- High-quality, replaceable porcelain socket with brass screw shell (except K851BR, K852BR)
- Aluminum mounting tube cap houses and protects wire connection (groundinstalled fixtures)
- PVC ground tube provides an innovative installation method saving costly labor and traditional installation materials (ground-installed fixtures)
- Wire connectors and ground wire enable safe, easy power connections
- Tempered glass lens and silicon gaskets keep socket dry (K831BR, CS841BR, K861BR)
- Positive locking arm can be adjusted to the desired position (K831BR, CS841BR, K861BR)
- Fixtures use regular household voltage (120V)

#### **Standard Materials:**

- Fixture: Die-cast aluminum alloy A360 with less than .004 copper content (copper free\*)
- Lens: Tempered glass (K831BR, CS841BR, K861BR)
- Lens: Polycarbonate (K811BR, K812BR, K821BR, K822BR, K851BR)
- Socket: Porcelain, center contact, brass screw shell, medium base (K811BR, K812BR, K821BR, K822BR, K831BR, CS841BR, K861BR), molded plastic socket with candelabra base (K851BR and K852BR) Porcelain Socket
- . Mounting Tube: Gray PVC, schedule 40 (ground-installed fixtures)

#### Standard Finish:

Bronze powder-coated finish

#### **Compliances:**

- UL Listed
- · Suitable for use in wet locations
- Ground mounting (suitable for use 4' or less above grade level) except K852BR and K861BŘ

#### **Sample Specifications:**

 Fixture shall be die-cast copper-free\* aluminum alloy A360, with bronze powder- 13" PVC Mounting Tube coated finish. Sockets shall be porcelain, center contact, brass screw shell-medium base for K811BR, K812BR, K821BR, K822BR, K831BR, K841BR and K861BR fixtures. Sockets shall be molded plastic with candelabra screw base for K851BR and K852BR fixtures. All sockets shall have extended leads for easy wiring \* Less than .004 copper content

#### **Easy to Install:**

- Only three wire connections per fixture are required
- No need to pour concrete
- All connections are made above ground



#### **Quality Construction**





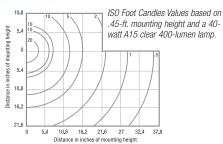
provides a permanent

opening to feed wires

base for fixture and large

# **Outdoor Lighting**



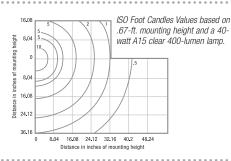


#### 7.5" Path Light

See page H-40 for specifications

CAT. NO.	DESCRIPTION	LAMP REQUIRED	SPACING
K811BR	7.5" Path Light with	A15 40W (max.)/	8'-10' apart: bright and
	13" x 2" Schedule	120V medium	even, 12'-18' apart:
	40 PVC Mounting Tube	base	medium dappled 20'
			or more: soft mood



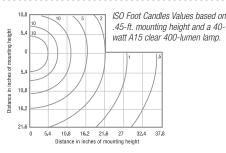


#### 10" Path Light

See page H-41 for specifications

CAT. NO.	DESCRIPTION	LAMP REQUIRED	SPACING
K812BR	10" Path Light with	A15 40W (max.)/	8'-10' apart:
	13" x 2" Schedule	120V medium base	bright and even,
	40 PVC Mounting Tube		12'-18' apart:
			medium dappled
			20' or more: soft mood



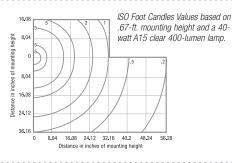


#### 7.5" Path Light

See page H-42 for specifications

CAT. NO.	DESCRIPTION	LAMP REQUIRED	SPACING
K821BR	7.5" Path Light with	A15 40W (max.)/	8'-10' apart:
	13" x 2" Schedule	120V medium base	bright and even,
	40 PVC Mounting Tube		12'-18' apart:
			medium dappled
			20' or more: soft mood



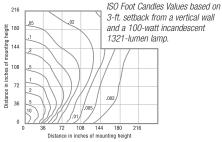


#### 10" Path Light

See page H-43 for specifications

CAT. NO.	DESCRIPTION	LAMP REQUIRED	SPACING
K822BR	7.5" Path Light with	A15 40W (max.)/	8'-10' apart:
	13" x 2" Schedule	120V medium base	bright and even,
	40 PVC Mounting Tube		12'-18' apart:
			medium dappled
			20' or more: soft mood





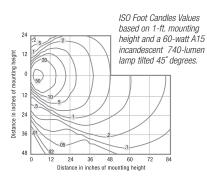
#### **Ground Spot Light**

See page H-44 for specifications

CAT. NO.	DESCRIPTION	LAMP REQUIRED	SPACING
CS841BR	Ground Spot Light with 13" x 2" Schedule 40 PVC Mounting Tube	R20 100W (max.)/ 120V medium base	One to two for each object to be highlighted or as required for special lighting effects

# **Outdoor Lighting**






#### 17.5" Swivel Light

See page H-45 for specifications

CAT. NO.	DESCRIPTION	LAMP REQUIRED	SPACING
K831BR	17.5" Swivel Light with 13" x 2" Schedule 40 PVC Mounting Tube	General lighting: A15 60W (max.)/ 120V medium base spot lighting: R16 60W (max.)/ 120V medium base	General lighting: 8'-10' apart: bright and even, 12'-18' apart: medium dappled, 20' or more: soft mood, spot lighting: one to two for each object to be highlighted



K851BR




# **Post Sconce Light**

See page H-46 for specifications

CAT. NO.	DESCRIPTION	LAMP REQUIRED	SPACING
K851BR	Post Sconce Light	G12½ 10W (max.)/	On each post or every
	with Metal Back Plate	120V candelabra	other post depending
	and Mounting Hardware	base	on desired brightness,
			mounts to standard
			4 x 4 post



K852BR



# **Post Top Light**

See page H-47 for specifications

CAT. NO.	DESCRIPTION	LAMP REQUIRED	SPACING
K852BR	Post Top Light with Metal Back Plate	G12½ 10W (max.)/ 120V candelabra	On each post or every other post depending
	and Mounting Hardware	base	on desired brightness, mounts to standard
			4 x 4 post



Distance in inches of mounting height	192 96	ISO Foot Candles Values based on 8-ft. mounting height and a 100-watt 1321-lumen lamp tilted 45' degrees.
ount	U	
ches of m	96	5 1
Ë	192	1 05
Distance	288	.02
	384	001 002 005
		96 192 288 384 480 576 672
		Distance in inches of mounting height

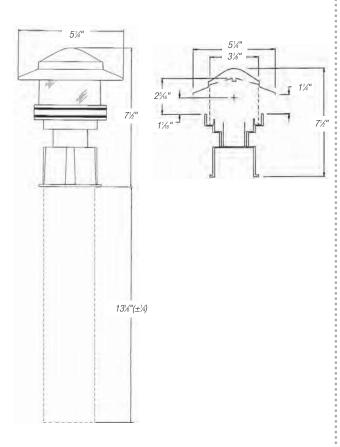
#### **Wall Spot**

See page H-48 for specifications

CAT. NO.	DESCRIPTION	LAMP REQUIRED	SPACING
K861BR	Wall Spot with Cover	R20 100W (max.)/	One to two on most
	(box not included)	120V medium base	average size decks
			or exterior walls

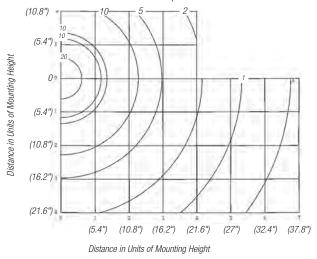
# **Outdoor Lighting**

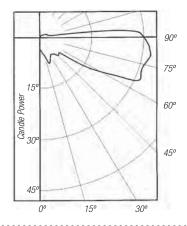
# **K811BR Specifications**



# **ISO Foot Candles**

Values based on .45 (5.4") foot mounting height and a 40-watt A15 clear 400-lumen lamp.





# **Zonal Lumen Summary**

ZONE DEG.	LUMENS	% OF LAMP OUTPUT Based on 400 Lumens	% OF TOTAL OUTPUT
0-30	5	1.4	3.6
0-40	9	2.3	6.2
0-60	26	6.4	17.1
0-90	121	30.2	80.7
90-120	26	6.5	17.4
90-130	27	6.8	18.3
90-150	29	7.2	19.3
90-180	29	7.2	19.3
0–180	150	37.4	100.0

Total Luminaire Efficiency = 37.4%

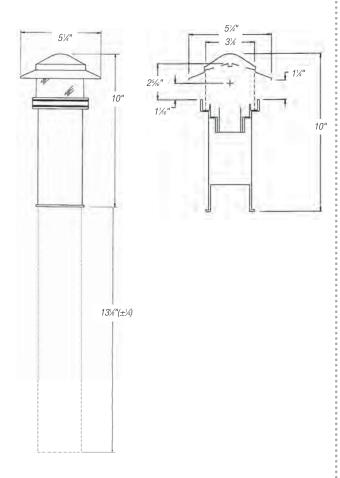
DEG	CANDELA	LUMENS
0	4	_
5	4	0
15	6	2
25	7	3
35	6	4
45	7	5
55	11	11
65	30	28
75	31	33
85	32	34

DEG	CANDELA	LUMENS
90	30	_
95	24	21
105	3	3
115	2	2
125	2	1
135	1	1
145	1	1
155	0	0
165	0	0
175	0	0
180	0	_

Fax: 901.252.1354

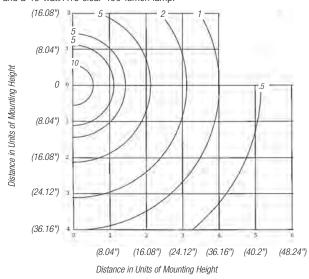
# **Outdoor Lighting**

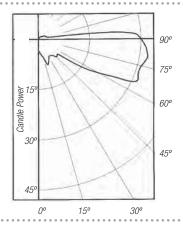
# **K812BR Specifications**



# **ISO Foot Candles**

Values based on .67 (8.04") foot mounting height and a 40-watt A15 clear 400-lumen lamp.





# **Zonal Lumen Summary**

ZONE DEG.	LUMENS	% OF LAMP OUTPUT Based on 400 Lumens	% OF TOTAL OUTPUT
0–30	5	1.4	3.6
0-40	9	2.3	6.2
0–60	26	6.4	17.1
0-90	121	30.2	80.7
90-120	26	6.5	17.4
90-130	27	6.8	18.3
90-150	29	7.2	19.3
90-180	29	7.2	19.3
0-180	150	37.4	100.0


Total Luminaire Efficiency = 37.4%

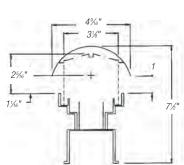
DEG	CANDELA	LUMENS
0	4	_
5	4	0
15	6	2
25	7	3
35	6	4
45	7	5
55	11	11
65	30	28
75	31	33
85	32	34

DEG.	CANDELA	LUMENS
90	30	_
95	24	21
105	3	3
115	2	2
125	2	1
135	1	1
145	1	1
155	0	0
165	0	0
175	0	0
180	0	_

# **Outdoor Lighting**

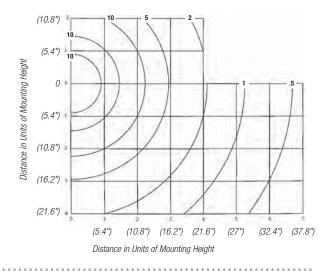
# **K821BR Specifications**

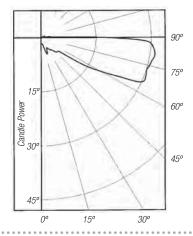




#### **ISO Foot Candles**

Values based on .45 (5.4") foot mounting height and a 40-watt A15 clear 400-lumen lamp.





# **Zonal Lumen Summary**

ZONE DEG.	LUMENS	% OF LAMP OUTPUT Based on 400 Lumens	% OF TOTAL OUTPUT
0-30	3	0.7	2.4
0-40	5	1.3	4.5
0-60	19	4.8	16.3
0-90	111	27.8	94.6
90-120	6	1.5	5.2
90-130	6	1.6	5.4
90-150	6	1.6	5.4
90-180	6	1.6	5.4
0–180	118	29.4	100.0
Total I	00.40/		

Total Luminaire Efficiency = 29.4%

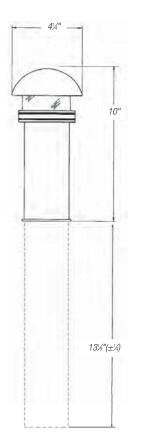
DEG	CANDELA	LUMENS
0	2	_
5	2	0
15	3	1
25	4	2
35	4	2
45	6	4
55	10	10
65	29	27
75	31	32
85	31	33

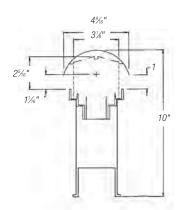
DEG	CANDELA	LUMENS
90	22	_
95	3	4
105	1	1
115	1	1
125	0	0
135	0	0
145	0	0
155	0	0
165	0	0
175	0	0
180	0	_

# rededet. and Carlon Weatherproof Boxes, Covers and Conduit Bodies

# **Outdoor Lighting**

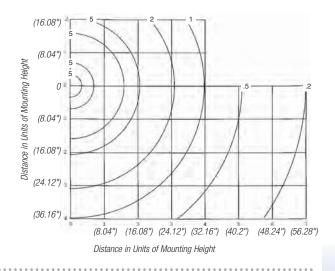
# **K822BR Specifications**

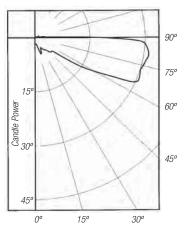




#### **ISO Foot Candles**

Values based on .67 (8.04") foot mounting height and a 40-watt A15 clear 400-lumen lamp.





# **Zonal Lumen Summary**

		% OF LAMP OUTPUT BASED ON 400	% OF TOTAL
ZONE DEG.	LUMENS	LUMENS	OUTPUT
0–30	3	0.7	2.4
0-40	5	1.3	4.5
0–60	19	4.8	16.3
0-90	111	27.8	94.6
90-120	6	1.5	5.2
90-130	6	1.6	5.4
90-150	6	1.6	5.4
90-180	6	1.6	5.4
0-180	118	29.4	100.0

Total Luminaire Efficiency = 29.4%

DEG	CANDELA	LUMENS
0	2	_
5	2	0
15	3	1
25	4	2
35	4	2
45	6	4
55	10	10
65	29	27
75	31	32
85	31	33

DEG	CANDELA	LUMENS
90	22	_
95	3	4
105	1	1
115	1	1
125	0	0
135	0	0
145	0	0
155	0	0
165	0	0
175	0	0
180	0	_

Corporate Office
Tel: 901.252.8000
800.816.7809
Fax: 901.252.1354

Customer Service
Tel: 800.816.7809
Fax: 800.816.7810

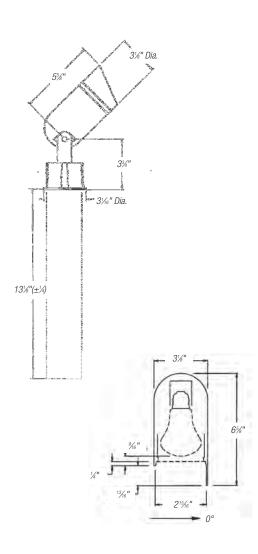
**Technical Services**Tel: 888.862.3289
Fax: 901.252.1321

**Tool Services**Tel: 800.284.8665

Thomas Betts
www.tnb.com

# **Outdoor Lighting**

# **CS841BR Specifications**



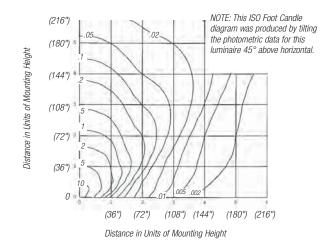
#### **Zonal Lumen Summary**

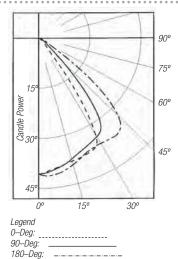
ZONE DEG.	LUMENS	% OF LAMP OUTPUT Based on 400 Lumens	% OF TOTAL OUTPUT
0-30	104	7.9	47.7
0-40	165	12.5	75.3
0-60	214	16.2	97.7
0-90	219	16.6	100.0
90-120	0	0.0	0.0
90-130	0	0.0	0.0
90-150	0	0.0	0.0
90-180	0	0.0	0.0
0–180	219	16.6	100.0

Total Luminaire Efficiency = 16.6%.

#### **ISO Foot Candles**

Values based on 3 (36") foot setback from a vertical wall and a 100-watt incandescent 1321-lumen lamp.





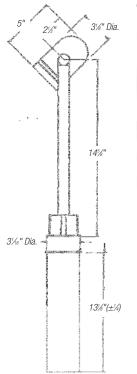
	CANDEL 0.0	.A DISTRIBU 45.0	JTION HORI 90.0	IZONTAL D 135.0	EGREES 180.0	FLUX	
0	136	136	136	136	136	_	
5	132	132	133	136	138	13	
15	127	124	125	128	131	36	
25	124	121	117	126	122	56	
35	58	77	106	125	122	61	
45	9	12	35	93	109	37	
55	5	6	9	14	31	11	
65	0	1	4	6	8	4	
75	0	0	0	2	3	1	
85	0	0	0	0	1	0	
90	0	0	0	0	1	_	

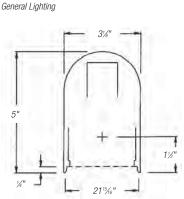
Fax: 901.252.1354

# rededet. and Carlon Weatherproof Boxes, Covers and Conduit Bodies

# **Outdoor Lighting**

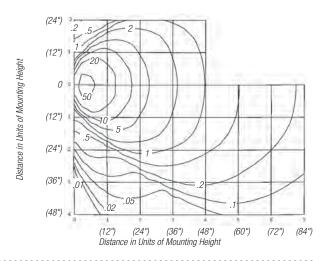
# **K831BR Specifications**

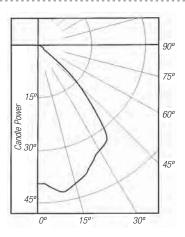




#### **ISO Foot Candles**

Values based on 1 (12") foot mounting height and a 60-watt A15 incandescent 740 lumen lamp tilted 45°.





# **Zonal Lumen Summary**

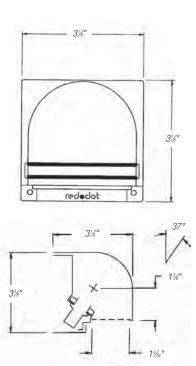
ZONE DEG.	LUMENS	% OF LAMP OUTPUT Based on 400 Lumens	% OF TOTAL OUTPUT
0–30	65	8.7	47.2
0-40	105	14.2	77.0
0–60	134	18.1	97.7
0-90	137	18.5	100.0
90-180	0	0.0	0.0
0-180	137	18.5	100.0

Total Luminaire Efficiency = 18.5%

DEG	CANDELA	LUMENS
0	79	_
5	81	8
15	82	23
25	73	34
35	67	41
45	33	25
55	4	3
65	3	3
75	0	0
85	0	0
90	0	_

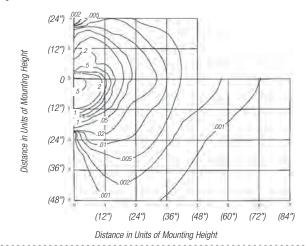
# **Outdoor Lighting**

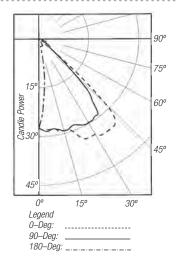
# **K851BR Specifications**



#### **ISO Foot Candles**

Values based on 1 (12") foot mounting height from light opening of luminaire to ground stair and a 10-watt G12% 80-lumen lamp on lens 1-ft. above ground or stair.





# **Zonal Lumen Summary**

ZONE DEG.	LUMENS	% OF LAMP OUTPUT Based on 400 Lumens	% OF TOTAL OUTPUT
0-30	4	4.5	38.7
0-40	6	7.7	66.3
0-60	9	11.0	94.3
0-90	9	11.6	100.0
90-180	0	0.0	0.0
0-180	9	11.6	100.0

Total Luminaire Efficiency = 11.6%.

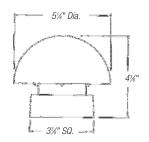
		CANDE	.A DISTRIBL	ІТІЛЫ ЦЛР	IZONTAL D	EUDEEG		
		0.0	45.0	90.0	135.0	180.0	FLUX	
	0	5	5	5	5	5	_	
	5	6	6	6	5	3	0	
	15	6	6	6	2	0	1	
3	25	7	7	6	1	0	2	
	35	7	7	6	1	0	3	
	45	6	5	3	1	0	2	
	55	0	1	1	1	0	1	
	65	0	0	0	0	0	0	
	75	0	0	0	0	0	0	
	85	0	0	0	0	0	0	
	90	0	0	0	0	0	_	

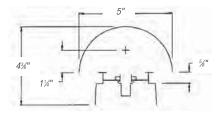
Fax: 901.252.1354

# rededet. and Carlon Weatherproof Boxes, Covers and Conduit Bodies

# **Outdoor Lighting**

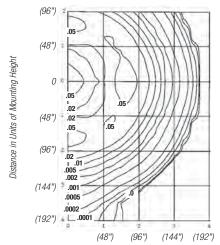
# **K852BR Specifications**



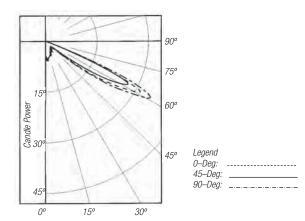


#### **ISO Foot Candles**

Values based on 4 (48") foot mounting height from center of light opening to base of deck and a 15-watt G16½ 100-lumen lamp.



Distance in Units of Mounting Height



#### **Zonal Lumen Summary**

ZONE DEG.	LUMENS	% OF LAMP OUTPUT Based on 400 Lumens	% OF TOTAL OUTPUT
0-30	1	0.9	8.7
0-40	1	1.3	12.8
0-60	5	5.5	52.7
0-90	10	10.4	100.0
90-180	0	0.0	0.0
0-180	10	10.4	100.0

Total Luminaire Efficiency = 10.4%.

	CANDEI 0.0	.A DISTRIBU 45.0	JTION HORI 90.0	ZONTAL D 135.0	EGREES 180.0	FLUX
0	1	1	1	1	1	_
5	2	1	1	1	1	0
15	1	1	1	1	1	0
25	1	1	1	1	1	0
35	1	1	1	1	1	0
45	1	1	1	1	1	1
55	5	3	3	4	6	4
65	6	5	5	5	7	5
75	0	0	0	0	0	0
85	0	0	0	0	0	0
90	0	0	0	0	0	_

Corporate Office
Tel: 901.252.8000
800.816.7809
Fax: 901.252.1354

Customer Service
Tel: 800.816.7809
Fax: 800.816.7810

**Technical Services**Tel: 888.862.3289
Fax: 901.252.1321

Vertical Degrees

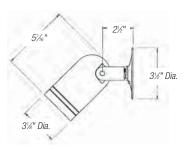
**Tool Services**Tel: 800.284.8665

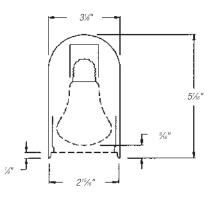
Thomas Betts

www.tnb.com

# **Outdoor Lighting**

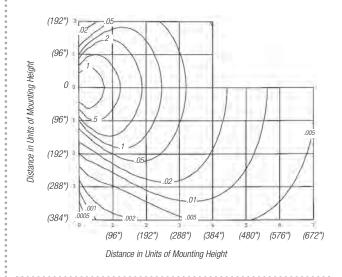
# **K861BR Specifications**

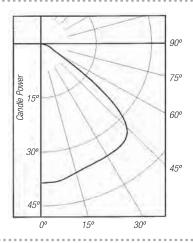




#### **ISO Foot Candles**

Values based on 8 (96") foot mounting height and a 100-watt 1321-lumen lamp tilted 45°.





# **Zonal Lumen Summary**

ZONE DEG.	LUMENS	% OF LAMP OUTPUT Based on 400 Lumens	% OF TOTAL OUTPUT
0-30	103	7.8	32.4
0-40	177	13.4	56.0
0–60	301	22.8	94.9
0-90	317	24.0	100.0
90-180	0	0.0	0.0
0-180	317	24.0	100.0

Total Luminaire Efficiency = 24.0%.

0 128 — 5 128 12 15 123 35 25 120 56			
5 128 12 15 123 35 25 120 56	DEG.	CANDELA	LUMENS
15 123 35 25 120 56	0	128	_
25 120 56	5	128	12
	15	123	35
	25	120	56
35 119 75	35	119	75
45 109 83	45	109	83
55 44 41	55	44	41
65 11 11	65	11	11
75 5 5	75	5	5
85 0 0	85	0	0
90 0 —	90	0	_

Smooth conduit

stops

# rededot.

# Vaportight Lighting

Clean, contemporary design

Replaceable porcelain socket

Heavy-duty die-

cast guard

Extra-long, high-temperature

- 105° C (221° F) leads

# **Industrial Vaportight Lighting.**

#### **Applications:**

- Low-maintenance indoor/outdoor lighting where moisture, dirt, dust, corrosion and rough service are problems
- Low-profile fixture design for where low ceiling height presents a lighting problem
- To light cold storage facilities, walkways, bridges, tunnels and security locations
- Used with colored globes as warning, caution or directional lights. For 100- or 200-watt medium-base incandescent lamps

#### Features/Benefits:

- Copper-free\* aluminum and stainless steel screws provide increased corrosion resistance
- Precision-cast and machined surfaces permit safer wire pulling
- Fully threaded glass globes prevent cross threading, assuring a tight seal
- High-quality replaceable porcelain socket with high-temperature leads result in a long-lasting fixture
- Five mounting configurations packaged three different ways to suit all customer requirements
- Colored, heat-resistant and shatterproof LEXAN® globes available

#### **Standard Materials:**

- Fixture and guards: Die-cast aluminum alloy A360 with less than .004 copper content (copper-free), and stainless steel screw
- Globe: Lime crystal glass
- Socket: Center contact, porcelain, medium base

#### Standard Finish:

Powder-coated finish

#### **Compliances:**

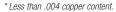
- UL Listed
- Suitable for use in wet locations only when oriented as shown (mounted with lamp base up and guard/globe down)

#### **Sample Specifications**

Fixture shall be die-cast copper-free\* aluminum alloy A360.
 All conduit stops shall be coined and free of rough edges.
 LEXAN® globes shall have full threads. Sockets shall be porcelain. Fixtures shall be finished with powder-coated paint.
 Fixtures shall be Red•Dot® Catalog No.\_\_\_\_\_\_



VXG-C



LEXAN® is a registered trademark of SABIC Innovative Plastics Company.

VWG-C

VXWG-C

# **Vaportight Lighting**

Low-Maintenance Indoor Lighting where Moisture, Dirt, Dust, Corrosion and Rough Service are a Problem.

- Compatible with incandescent and most self-ballasted compact fluorescent bulbs
- For indoor or outdoor use
- Fixture and guard die-cast copper-free aluminum, less than .004 copper content
- Available in components or complete fixture
- Low-silhouette incandescent vaportight
- Variety of mounting configurations
- UL Listed



#### **Pendant Mount**







VK-22



CAT. NO.	HUB SIZE (IN.)	MAX. WATT	DESCRIPTION
VK-11	1/2	100	Pendant Cap with Socket Screw
VK-21	3/4	100	Terminals. Gasket and Screws
VK-12	1/2	200	forminals, dasher and serews
VK-22	3/4	200	
VKG-11	1/2	100	Pendant Cap with Socket Screw
VKG-21	3/4	100	Terminals, Gasket Screws and Globe
VKG-12	1/2	200	Torrimals, additor ourswo and alobo
VKG-22	3/4	200	
VKG-11-C	1/2	100	Dandant Can with Cooket Carous
VKG-21-C	3/4	100	Pendant Cap with Socket Screw Terminals, Gasket Screws, Globe
VKG-12-C	1/2	200	and Cast Guard
VKG-22-C	3/4	200	and oddi ddai'd

#### **Ceiling Mount with Adapter Plate**



VAG-01



VAG-01-C



CAT. NO.	HUB SIZE (IN.)	MAX. WATT	DESCRIPTION
VA-01	_	100	Ceiling Outlet Box Cap with Socket with
VA-02	_	200	Leads, Gasket and Screws
VAG-01	_	100	Ceiling Outlet Box Cap with Socket with
VAG-02	_	200	Leads, Gasket, Screws and Globe
VAG-01-C	_	100	Ceiling Outlet Box Cap with Socket with
VAG-02-C	_	200	Leads, Gasket, Screws, Globe and Cast Guard

# **Ceiling Mount Cross Feed** (5 Tapped Holes)





VXG-11



VXG-11-C

CAT. NO.	HUB SIZE (IN.)	MAX. WATT	DESCRIPTION
VX-11	1/2	100	Ceiling-Cross Feed Box with Gaskets,
VX-21	3/4	100	Socket with Leads. Screws. 4 Closure
VX-12	1/2	200	Plugs and Cast Mounting Lugs
VX-22	3/4	200	riugs and Cast Mounting Lugs
VXG-11	1/2	100	Cailing CrassFood Pay with Caskata
VXG-21	3/4	100	Ceiling-CrossFeed Box with Gaskets, Socket with Leads, Screws, 4 Closure
VXG-12	1/2	200	, ,
VXG-22	3/4	200	Plugs and Cast Mounting Lugs and Globe
VXG-11-C	1/2	100	Coiling Cross Food Poy with Cookets Cooke
VXG-21-C	3/4	100	Ceiling-Cross Feed Box with Gaskets, Socke
VXG-12-C	1/2	200	with Leads, Screws, 4 Closure Plugs, Cast Mounting Lugs, Globe and Cast Guard
VXG-22-C	3/4	200	woulding Lugs, Globe and Cast Guard

NOTE: For upright mounting only. Caution: In ordering LEXAN® Globe, wattage is rated 75% of standard globe size (i.e. VGLL-02 is for use on 200-watt fixtures, but only rated for 150-watt lamps.)



# Vaportight Lighting

#### **Wall Mount with Adapter Plate**







CAT. NO.	MAX. WATT	DESCRIPTION
VW-01	100	Wall Mount Unit with Socket with Leads,
VW-02	200	Gaskets and Screws
VWG-01	100	Wall Mount Unit with Socket with Leads,
VWG-02	200	Gaskets and Screws and Globe
VWG-01-C	100	Wall Mount Unit with Socket with Leads,
VWG-02-C	200	Gaskets, Globe, Screws and Cast Guard

#### **Globes**



CAT. NO.	MAX. WATT	DESCRIPTION	
Glass			
VGL-01	100	Clear	
VGLA-01	100	Amber	
VGLB-01	100	Blue	
VGLG-01	100	Green	
VGLR-01	100	Red	
VGLH-01	150	Clear, Heat Resistant	
VGL-02	200	Clear	
VGLR-02	200	Red	
VGLH-02	300	Clear, Heat Resistant	
<i>LEXAN</i> ®			
VGLL-01	75	Clear Prismatic	
VGLL-02	150	Clear Prismatic	
VGLA-A1	75	Amber	
VGLA-R1	75	Red	
Not for use	with guards.		

NOTE: For upright mounting only. Caution: In ordering LEXAN® Globe, wattage is rated 75% of standard globe size (i.e. VGLL-02 is for use on 200-watt fixtures, but only rated for 150-watt lamps.)

# **Wall Mount Cross Feed (5 Tapped Holes)**







CAT. NO.	HUB SIZE (IN.)	MAX. WATT	DESCRIPTION				
VXW-11	1/2	100	Wall Mount Cross Feed with Socket with Leads.				
VXW-21	3/4	100	Gaskets, Screws, 4 Closure Plugs and Cast				
VXW-12	1/2	200	Mounting Lugs				
VXW-22	3/4	200	mounting Edgo				
VXWG-11	1/2	100					
VXWG-21	3/4	100	Wall Mount Cross Feed with Socket with Leads				
VXWG-12	1/2	200	Gaskets, Screws, 4 Closure Lugs and Globe				
VXWG-22	3/4	200					
VXWG-11-	·C ½	100	Wall Mount Cross Feed with Socket with Leads				
VXWG-21-	-C ¾	100	Gaskets, Screws, 4 Closure Plugs, Cast				
VXWG-12-	-C ½	200	Mounting Lugs, Globe and Cast Guard				
VXWG-22-	-C ¾	200	wounting Lugs, Globe and Gast duald				

#### **Guards**





CAT. NO.	MAX. WATT	DESCRIPTION
Wire		
VGW-01	100	Clamp-On Plated Steel Guards
VGW-02	200	Olump of Flatou oloof dual do
Die Cast		Die-Cast Aluminum Guards with Positive
VGD-01	100	
VGD-02	200	Locking Screws

#### **Vaportight Boxes and Covers**





CAT. NO.	CONDUIT Tapping (In.)	DESCRIPTION
Boxes		
LVX-1	1/2	Box, 3½" Diameter, 15/8" Deep, 5 Tapped Holes,
LVX-2	3/4	12.08 Cu. In. 4 Closure Plugs with Cast Mounting Lugs
Cover		
V-B	None	Blank Cover 3½" Diameter

Corporate Office
Tel: 901.252.8000
800.816.7809
Fax: 901.252.1354

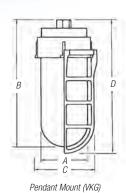
Customer Service
Tel: 800.816.7809
Fax: 800.816.7810

**Technical Services**Tel: 888,862,3289
Fax: 901,252,1321

**Tool Services**Tel: 800.284.8665

Thomas Betts
www.tnb.com

# **Vaportight Lighting**

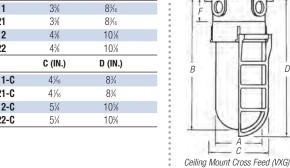


#### **VKG**

CAT. NO.	A (IN.)	B (IN.)	
VKG-11	3%	83/16	
VKG-21	3%	83/16	
VKG-12	4%	10%	
VKG-22	4¾	10%	
	C (IN.)	D (IN.)	
VKG-11-C	41/16	8¾	
VKG-21-C	41/16	8¾	
VKG-12-C	5¼	10%	
VKG-22-C	51/4	10%	

#### **VXG**

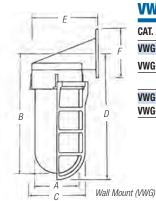
CAT. NO.	A (IN.)	B (IN.)	E (IN.)	F (IN.)
VXG-11	3%	813/16	3½	1%
VXG-21	3%	813/16	3½	1%
VXG-12	4%	10¾	3½	1%
VXG-22	4%	10¾	3½	1%
	C (IN.)	D (IN.)		
VXG-11-C	41/16	95/16		
VXG-21-C	41/16	95/16		
VXG-12-C	51/4	113/16		
VXG-22-C	51/4	113/16		



# Ceiling Mount (VAG)

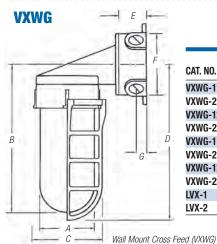
#### **VAG**

CAT. NO.	A (IN.)	B (IN.)
/AG-01	3%	71/16
VAG-02	4%	9%
	C (IN.)	D (IN.)
VAG-01-C	41/16	715/16
VAG-02-C	51/4	913/16



# **VWG**

CAT. NO.	A (IN.)	B (IN.)	E (IN.)	F (IN.)
VWG-01	3%	81/16	4¾	3½
VWG-02	43%	10%	5¾	3½
	C (IN.)	D (IN.)		
VWG-01-0	41/16	815/16		
VWG-02-0	51/4	1013/16		



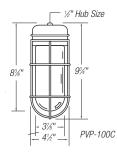
					DIMENCI	ONC (IN)					
CAT. NO.	A	В	С	D	E	ONS (IN.) F	G	Н	ı		CI
VXWG-11	3%	87/16	_	_	1%	3½	_	_	_	_	_
VXWG-21	3%	87/16	_	_	1%	3½	_	_	_	_	_
VXWG-12	4¾	10%	_	_	1%	3½	_	_	_	_	_
VXWG-22	4%	10%	_	_	1%	3½	_	_	_	_	_
VXWG-11-C	3%	87/16	41/16	815/16	1%	3½	_	_	_	_	_
VXWG-21-C	3%	81/16	41/16	815/16	1%	3½	_	_	_	_	_
VXWG-12-C	4%	10%	51/6	1013/16	1%	3½	_	_	_	_	_
VXWG-22-C	4%	10%	5%	1013/16	1%	3½	_	_	_	_	_
LVX-1	_	_	_	_	1%	3½	5/8	5	47/16	213/16	10.3
LVX-2	_	_	_	_	1%	3½	%	5	41/16	213/16	10.3

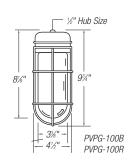
# Vaportight Lighting

# Red • Dot® Vaporproof Fixtures — UL Listed for Non-Explosive Vapors.

### **Pendant Fixtures**

- · Rugged aluminum die-cast construction
- · Corrosion-resistant, natural cast finish
- All current-carrying components are copper or copper alloy porcelain socket
- Fixtures supplied with heat-resistant glass globes or high-impact LEXAN® globes
- Amber, clear, red and white LEXAN® globes can be ordered separately
- · Mount with diffuser facing down



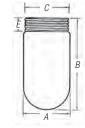


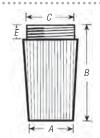
CAT. NO.	DESCRIPTION	MAX. Watts		CKAGING STD. CTN.
PVP-100C	Fixture and Clear LEXAN® Globe	100	1	12
PVPG-100B	Fixture, Blue LEXAN® Globe, Guard	100	1	12
PVPG-100R	Fixture, Red LEXAN® Globe, Guard	100	1	12

UL Listed.

LEXAN® is a registered trademark of SABIC Innovative Plastics Company.

# **VGL**





Threaded Glass Globe (VGL)

Threaded Glass Plastic Globe (VGL, VGLL)

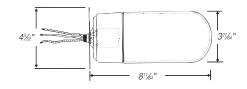
CAT. NO.	A (IN.)	B (IN.)	C (IN.)	D (IN.)	E (IN.)	I.D (IN.)
VGL-01 SERIES	3%	617/32	35/16	1	_	211/16
<b>VGL-02 SERIES</b>	4%	8%	45/16	1	_	313/16
VGLL-01	$3^{17}/_{32}$	515/16	3%	_	7∕8	21//8
VGLL-02	$4^{17}/_{32}$	81/4	4%	_	1/8	3%
VGLA-A1	$3^{17}/_{32}$	515/16	3%	_	7∕8	21//8
VGLA-R1	$3^{17}/_{32}$	515/16	3%	_	7∕8	21/8

# For Indoor Lighting. Universal Economy Fixture

- · Heavy-duty sheet metal construction
- · Thermoset protective gray finish
- Up to 75-watt lamp
- · Includes glass globes
- Mounts on 4" box
- 3 color-coded, prestripped, copper wire leads
- (2) 1/4" diameter mounting holes



BL-100

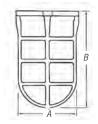


CAT. NO.	DESCRIPTION	MAX. WATTS	STD. CTN.	
BL-100	Fixture and Glass Globe	75	10	

#### **Replacement Parts**

		PACKAGING		
CAT. NO.	DESCRIPTION	BOX	STD. CTN.	
Sockets				
R122	Socket for All Vapor-Proof Fixtures	_	250	

# VGD, VGW



Guards (VGD, VGW)

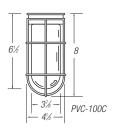
CAT. NO.	A (IN.)	B (IN.)	
VGD-01	41/16	7	
VGD-02	55/6	8%	
VGW-01	41/16	641/64	
VGW-02	55/16	837/64	

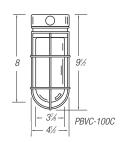
<sup>\*</sup> CSA Certified LR-95792.

# **Vaportight Lighting**

# Red • Dot® Vaporproof Fixtures — UL Listed for Non-Explosive Vapors.

# **Surface Fixtures**





- · Rugged aluminum die-cast construction
- · Corrosion-resistant, natural cast finish
- All current-carrying components are copper or copper alloy porcelain socket
- Fixtures supplied with heat-resistant glass globes or high-impact LEXAN® globes
- Amber, clear, red and white LEXAN® globes can be ordered separately
- Mount with diffuser facing down

CAT. NO. DESCRIPTION		MAX. WATTS	PACKAI BOX	GING STD. CTN.
Fits all 3" and 4	" Round or Octagon Boxes			
PVC-100C	Fixture and Clear LEXAN® Globe	100	1	12
PBVC-100C	Fixture, Box and Clear LEXAN® Globe	100	1	12

\* UL Listed E-77360.

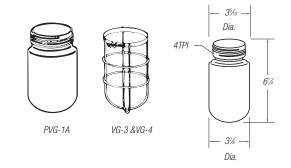
CSA Certified LR-95792.

LEXAN® is a registered trademark of SABIC Innovative Plastics Company.

# Vaporproof Fixtures — Globes and Guards.

# Vaporproof Fixture Globes and Guards Replacements

- Heat-resistant glass globes or high-impact LEXAN®
- Amber, clear, red and white LEXAN® globes can be ordered separately



		PACKAGING	
CAT. NO.	DESCRIPTION	вох	STD. CTN.
PVG-1A*	Amber LEXAN® Globe for 100-Watt Fixtures	1	12
PVG-1C*	Clear LEXAN® Globe for 100-Watt Fixtures	1	12
PVG-1R*	Red LEXAN® Globe for 100-Watt Fixtures	1	12
PVG-1W*	White LEXAN® Globe for 100-Watt Fixtures	1	12
VG-3	Guard for 100-Watt Fixtures	1	12
VG-4	Guard for 200-Watt Fixtures	1	6

\* UL Listed E-77360.

LEXAN® is a registered trademark of SABIC Innovative Plastics Company.

# Rigid/Aluminum Conduit Bodies, Gaskets and Covers

#### Conduit Bodies, Covers and Gaskets

#### **Applications:**

- Junction for branch conduits —
   "A" Series bodies for Rigid and IMC conduit maintain a weather-resistant conduit system when used with covers and gaskets
- "B" Series bodies for thin wall conduit (EMT) saves cost of connector and labor in indoor applications
- Spacious, accessible wiring chamber provides a convenient location to pull conductors and make splices
- Aluminum conduit bodies can be used with steel rigid conduit — NEC® 346-1, and Steel EMT, NEC® 348-1

#### Features/Benefits:

- Copper-free\* aluminum provides increased corrosion resistance
- Precision-cast and machined surfaces permit safer wire pulling
- Clean cover edges provide good gasket sealing
- Precision NPT threaded and set screw hubs enable trouble-free field installation for rigid, IMC or EMT conduit
- Retained deep-slotted stainless steel cover screws for faster installation
- Clear UL, CSA and cubic-content markings speed approval by inspectors

#### Standard Finish:

- Conduit bodies and die-cast covers: powder coated
- Stamped covers: Natural

#### **Standard Materials:**

- Conduit Bodies: Die-cast aluminum alloy A360 with less than .004 copper content (copper-free)
- Covers: (CV Series) Die-cast aluminum alloy A360 with less than .004 copper content (copper-free), and stainless steel screws
- Covers: (SCV Series) Stamped aluminum alloy with less than .004 copper content (copper-free), and stainless steel screws
- Gaskets: (GKN Series) Neoprene
- · Gaskets: (GKV Series) Composition

#### **Compliances:**

- UL Listed
- CSA Certified
- Federal Spec. W-C-586
- NEC® Article 370-28

#### **Sample Specifications:**

 Conduit bodies shall be die-cast copper-free\* aluminum alloy A360. All conduit stops shall be free of rough edges. Conduit bodies shall be finished with powder-coated paint. Conduit bodies shall be Red Dot Catalog No.

\*Less than .004 copper content









(ĥľ)

# Conduit Bodies, Covers and Gaskets — A Series

# **C** Style

 Fittings, covers and gaskets are interchangeable with those produced by other leading manufacturers

· Finish: Powder-coated urethane



CAT. NO.	TRADE Size (IN.)	A (IN.)	B (IN.)	STD. CTN.
AC-1-RD	1/2	37/8	1 21/64	50
AC-2-RD	3/4	45/8	1 17/32	50
AC-3	1	53/8	13/4	25
AC-4-RD	11/4	71/4	21/2	10
AC-5	11/2	71/4	21/8	10
AC-6-RD	2	91/2	31/2	5
AC-7*	21/2	121/4	41/2	1
AC-8*	3	121/4	41/2	1
AC-9*	31/2	15	51/2	1
AC-10-RD	4	15	51/2	1

		STD.
CAT. NO.	HUB SIZE (IN.)	CTN.
D-PAK® *		
DAC-1-CG	1/2	12
DAC-2-CG	3/4	15
DAC-3-CG	1	8
DAC-4-CG	11/4	6
DAC-5-CG	11/2	5
DAC-6-CG	2	2
DAC-7-CG	21/2	2
DAC-8-CG	3	2
DAC-9-CG	31/2	2
DAC-10-CG	4	2

\* Shipped with cover. Price includes cost of cover and body. UL File No. E-28688.

**Corporate Office**Tel: 901.252.8000
800.816.7809
Fax: 901.252.1354

**Customer Service** Tel: 800.816.7809 Fax: 800.816.7810

**Technical Services**Tel: 888.862.3289
Fax: 901.252.1321

Tool Services
Tel: 800,284,8665

Thomas@Betts

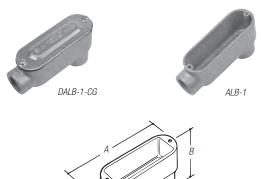
www.tnb.com

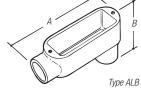


# Rigid/Aluminum Conduit Bodies, Gaskets and Covers

# **Conduit Bodies, Covers and Gaskets — A Series (continued)**

# **LB Style**





CAT. NO.	TRADE Size (IN.)	A (IN.)	B (IN.)	STD. CTN.
ALB-1	1/2	31//8	21/16	50
ALB-2	3/4"	4%	21/16	50
ALB-3	1	5%	2¾	25
ALB-4	11/4	71/4	31/16	10
ALB-5	1½	71/4	313/16	10
ALB-6	2	9½	4½	5
ALB-7*	21/2	121/4	51/4	1
ALB-8*	3	121/4	5%	1
ALB-9*	3½	15	615/16	1
ALB-10*	4	15	615/16	1

		STD.
CAT. NO.	HUB SIZE (IN.)	CTN.
D-PAK® *		
DALB-1-CG	1/2	25
DALB-2-CG	3/4	16
DALB-3-CG	1	6
DALB-4-CG	11/4	5
DALB-5-C	1½	5
DALB-6-CG	2	2
DALB-7-CG	2½	2
DALB-8-CG	3	2
DALB-9-CG	3½	2
DALB-10-CG	4	2

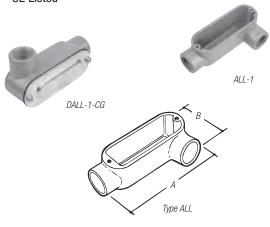
<sup>\*</sup> Shipped with cover. Price includes cost of cover and body.

UL File No. E-28688.

### **LL Style**

- Die-cast copper-free aluminum construction
- · Provide access for pulling, splicing and maintenance
- · For rigid conduit/IMC applications
- UL Listed

(ÎI)



CAT. NO.	TRADE Size (In.)	A (IN.)	B (IN.)	STD. CTN.
ALL-1	1/2	31/8	2	50
ALL-2	3/4	45%	215/16	50
ALL-3	1	5%	2½	25
ALL-4	11/4	71/4	3%	10
ALL-5	1½	71/4	3%	10
ALL-6	2	9½	315/16	5
ALL-7*	21/2	121/4	5½	1
ALL-8*	3	121/4	5½	1
ALL-9*	3½	15	6½	1
ALL-10*	4	15	6½	1

		STD.
CAT. NO.	HUB SIZE (IN.)	CTN.
D-PAK® *		
DALL-1-CG	1/2	12
DALL-2-CG	3/4	15
DALL-3-CG	1	5
DALL-4-CG	11/4	4
DALL-5-CG	1½	5
DALL-6-CG	2	2
DALL-7-CG	2½	2
DALL-8-CG	3	2
DALL-9-CG	3½	2
DALL-10-CG	4	2

<sup>\*</sup> Shipped with cover. Price includes cost of cover and body.

UL File No. E-28688.

(ĥ)

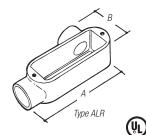
# Rigid/Aluminum Conduit Bodies, Gaskets and Covers

Conduit Bodies, Covers and Gaskets — A Series (continued)

**LR Style** 

- Die-cast copper-free aluminum construction
- Provide access for pulling, splicing and maintenance
- · For rigid conduit/IMC applications
- · Fittings, covers and gaskets are interchangeable with those produced by other leading manufacturers
- Finish: Powder-coated urethane





CAT. NO.	TRADE Size (In.)	A (IN.)	B (IN.)	STD. CTN.
ALR-1	1/2	31/8	2	50
ALR-2	3/4	4%	215/16	50
ALR-3	1	5%	21/2	25
ALR-4	11/4	71/4	3%	10
ALR-5	1½	71/4	3%	10
ALR-6	2	9½	315/16	5
ALR-7*	2½	121/4	5½	1
ALR-8*	3	121/4	5½	1
ALR-9*	3½	15	6½	1
ALR-10*	4	15	6½	1

* Threaded and shipped with	cover.	Price	includes
cost of cover and body.			

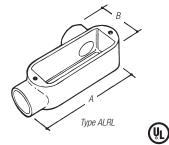
UL File No. E-28688.

CAT. NO.	HUB SIZE (IN.)	STD. CTN.
D-PAK® *		
DALR-1-CG	1/2	12
DALR-2-CG	3/4	15
DALR-3-CG	1	5
DALR-4-CG	11/4	4
DALR-5-CG	1½	4
DALR-6-CG	2	2
DALR-7-CG	21/2	2
DALR-8-CG	3	2
DALR-9-CG	3½	2
DALR-10-CG	4	2

Ul Listed.

# **LRL Style**



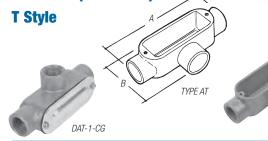


	TRADE			STD.
CAT. NO.	SIZE (IN.)	A (IN.)	B (IN.)	CTN.
ALRL-1	1/2	31//8	2	50
ALRL-2	3/4	45%	25/16	50
ALRL-3	1	5%	2½	25
ALRL-4	11/4	71/4	3%	10
ALRL-5	1½	71/4	3%	10
ALRL-6	2	9½	315/16	5

Shipped with cover. Price includes cost of cover and body.

UL File No. E-28688.





TRADE SIZE (IN.) ½ ¾	<b>A (IN.)</b> 3% 4%	B (IN.)	STD. CTN.
			50
3/4	15%		
	4/8	211/32	50
1	5%	25/8	25
11/4	71/4	$3^{17}/_{32}$	10
1½	71/4	317/32	10
2	9½	4	5
21/2	121/4	$5^{25}/_{32}$	1
3	121/4	$5^{25}/_{32}$	1
3½	15	613/16	1
4	15	613/16	1
	1 1¼ 1½ 2 2½ 3 3½	1 5% 1¼ 7¼ 1½ 7¼ 2 9½ 2½ 12¼ 3 12¼ 3½ 15	$\begin{array}{cccccccccccccccccccccccccccccccccccc$

		STD.
CAT. NO.	HUB SIZE (IN.)	CTN.
D-PAK® *		
DAT-1-CG	1/2	12
DAT-2-CG	3/4	14
DAT-3-CG	1	5
DAT-4-CG	1¼	5
DAT-5-CG	1½	5
DAT-6-CG	2	2
DAT-7-CG	2½	2
DAT-8-CG	3	2
DAT-9-CG	3½	2
DAT-10-CG	4	2

\* Shipped with cover. Price includes cost of cover and body.

UL File No. E-28688.

# **Dead End**

- Retained stainless steel cover screws
- Cubic capacity UL and CSA clearly shown
- Smooth throats for easy wire pulling
- Ultra-high pressure die-cast copper-free aluminum · UL Listed, CSA Certified





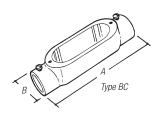
# Rigid/Aluminum Conduit Bodies, Gaskets and Covers

# **Aluminum Conduit Bodies, Covers and Gaskets — B Series**

(ÎL)





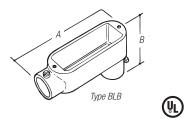


	TRADE			STD.
CAT. NO.	SIZE (IN.)	A (IN.)	B (IN.)	CTN.
BC-1-RD	1/2	3%	1 <sup>21</sup> / <sub>64</sub>	50
BC-2-RD	3/4	4%	111/32	50
BC-3	1	5%	1¾	25
BC-4	1¼	71/4	2½	10
BC-5	1½	71/4	2½	10
BC-6	2	9½	3%	5

UL File No. E-28688.

#### **LB Style**





	TRADE			STD.	
CAT. NO.	SIZE (IN.)	A (IN.)	B (IN.)	CTN.	
BLB-1	1/2	3%	21/16	50	
BLB-2	3/4	45/8	21/16	50	
BLB-3	1	5%	2¾	25	
BLB-4	11/4	71/4	3%6	10	
BLB-5	1½	71/4	313/16	10	
BLB-6	2	9½	4½	5	
BLB-7*	2½	12¼	51/4	1	
BLB-8*	3	12¼	5%	1	
BLB-9*	3½	15	615/16	1	
BLB-10*	4	15	615/16	1	

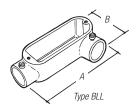
# D-PAK® \*

CAT. NO.	TRADE SIZE (IN.)	STD. CTN.
DBLB-1-C*	1/2	25
DBLB-2-C*	3/4	16
DBLB-3-C*	1	6

\* Threaded Hubs shipped with cover. Price includes cost of cover and body. UL File No. E-28688.

# **LL Style**





(ĥ)

(ÎI)

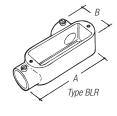
(Ĵľ)

CAT. NO.	TRADE Size (IN.)	A (IN.)	B (IN.)	STD. CTN.
BLL-1	1/2	3%	2	50
BLL-2	3/4	45/8	25/16	50
BLL-3	1	5%	2½	25

UL File No. E-28688.

#### **LR Style**

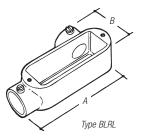




CAT. NO.	TRADE Size (IN.)	A (IN.)	B (IN.)	STD. CTN.
BLR-1	1/2	3%	2	50
BLR-2	3/4	45%	25/16	50
BLR-3	1	5%	2½	25

UL File No. E-28688.

# **LRL Style**



CAT. NO.	TRADE Size (In.)	A (IN.)	B (IN.)	STD. CTN.
BLRL-1	1/2	3%	2	50
BLRL-2	3/4	4%	215/16	50
BLRL-3	1	5%	2½	25
BLRL-4	1¼	71/4	3%	10
BLRL-5	1½	71/4	3%	10
BLRL-6	2	9½	315/16	5

Shipped with cover. Price includes cost of cover and body.

UL File No. E-28688.

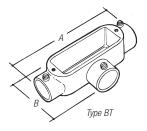
# Rigid/Aluminum Conduit Bodies, Gaskets and Covers

(ÎI)

# **Aluminum Conduit Bodies, Covers and Gaskets — B Series** (continued)

# **T Style**





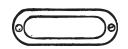
CAT. NO.	TRADE Size (IN.)	A (IN.)	B (IN.)	STD. CTN.
BT-1	1/2	3%	21/16	50
BT-2	3/4	45/8	211/32	50
BT-3	1	5%	2%	25
BT-4	1¼	71/4	317/32	10
BT-5	1½	7¼	317/32	10
BT-6	2	9½	4	5
BT-7*	2½	12¼	$5^{25}/_{32}$	1
BT-8*	3	121/4	$5^{25}/_{32}$	1
BT-9*	3½	15	613/16	1
BT-10*	4	15	613/16	1

<sup>\*</sup> Threaded Hubs shipped with cover. Price includes cost of cover and body.

UL File No. E-28688.

#### **Aluminum Covers with Stainless Steel Screws**

- SCV = Stamped aluminum
- CV = Die-cast aluminum
- · Steel zinc-plated screws



CAT. NO.	CONDUIT Size (In.)	STD. CTN.
CV-1	1/2	250
CV-2	3/4	250
CV-3	1	250
CV-4	11/4-11/2	50
CV-5	2	25
CV-6	2½-3	5
CV-7	3½-4	5
SCV-1	1/2	250
SCV-2	3/4	250
SCV-3	1	250
SCV-4	11/4-11/2	250
SCV-5	2	100

UL File No. E-28688.

#### **Gaskets** — Composition



Fiber Gasket

CAT. NO.	CONDUIT Size (IN.)	STD. CTN.
GKV-1	1/2	100
GKV-2	3/4	50
GKV-3	1	25
GKV-4	11/4-11/2	25
GKV-5	2	25
GKV-6	2½-3	5
GKV-7	3½-4	5

#### **Gaskets** — Neoprene

· Fiber or neoprene material



Neoprene Gasket

CAT. NO.	CONDUIT Size (IN.)	STD. CTN.
GKN-1	1/2	100
GKN-2	3/4	50
GKN-3	1	25
GKN-4	11/4-11/2	25
GKN-5	2	25
GKN-6	2½-3	5
GKN-7	3½–4	5

Corporate Office
Tel: 901.252.8000
800.816.7809
Fax: 901.252.1354

Customer Service
Tel: 800.816.7809
Fax: 800.816.7810

**Technical Services**Tel: 888.862.3289
Fax: 901.252.1321

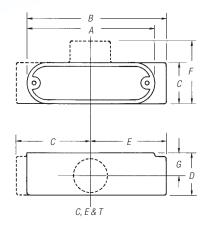
(ĥ)

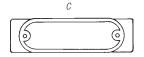
**Tool Services**Tel: 800.284.8665

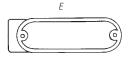
Thomas Betts
www.tnb.com

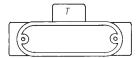
# Rigid/Aluminum Conduit Bodies, Gaskets and Covers

#### C, E and T



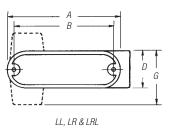


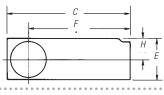




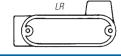
SIZE			DI	MENSIONS (I	N.)			
(IN.)	Α	В	С	D	E	F	G	CI
1/2	3%	4%	1	1%	213/32	21/16	13/16	4.3
3/4	45%	51/8	1 17/32	1%	$2^{25}/_{32}$	211/32	<sup>15</sup> / <sub>16</sub>	7.3
1	5%	$5^{15}/_{16}$	1¾	11//8	31/2	2%	1	11.8
11/4	71/4	71/8	21/2	21/2	43/16	$3^{17}/_{32}$	1%	32.0
1½	71/4	71/8	21/2	23/4	43/16	317/32	1½	32.0
2	9½	103/16	31/8	31/16	$5^{13}/_{32}$	4	1	69.5
21/2	121/4	13	41/2	41/2	61/8	$5^{25}/_{32}$	21/16	190.0
3	121/4	13	41/2	41/2	61/8	$5^{25}/_{32}$	21/16	190.0
3½	15	165/16	5½	5%	813/16	613/16	3	366.0
4	15	165/16	5½	5%	813/16	613/16	3	366.0

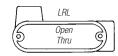
#### LL, LR and LRL



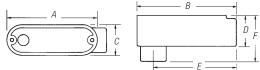


\ LL	
<u>.</u>	





SIZE				DIMENSI	ONS (IN.)					L	LRL STYLE
(IN.)	Α	В	C	D	È	F	G	Н	CI	CI	ONLY
1/2	3%	3½	45/16	15/16	1%	31/16	2	<sup>25</sup> / <sub>32</sub>	4.3	4.8	_
3/4	4%	41/8	51/8	117/32	1%	41/8	25/16	7/8	7.3	7.5	_
1	5%	41//8	5⅓6	1¾	1%	41//8	2½	1	11.8	12.5	_
11/4	71/4	6½	71/8	2½	2¾	65/16	3%	1½	32.0	36.5	_
1½	71/4	6½	71/8	2½	2¾	65/16	3%	1½	32.0	36.5	_
2	9½	81/16	10¾6	31/8	31/16	83/16	$3^{15}/_{16}$	1 15/16	69.5	73.8	_
2½	121/4	111/4	13	4½	4½	101/4	5½	21/8	190.0	_	_
3	121/4	111/4	13	41/2	41/2	101/4	5½	21/8	190.0	_	_
3½	15	141/16	16¼	5½	5½	12¾	6½	3	366.0	_	_
4	15	141/16	161/4	5½	5½	12¾	6½	3	366.0		_



#### LB

SIZE DIMENSIONS (IN.)									
(IN.)	Α	В	С	Ď	E	F	CI		
1/2	3%	4%2	15/16	15/16	3½	21/16	4.3		
3/4	45/8	51/8	1 17/32	1%	41/4	21/16	7.3		
1	5%	$5^{15}/_{16}$	13/4	1%	$4^{15}/_{16}$	23/4	11.8		
11/4	71/4	71/8	21/2	21/2	6½	31/16	32.0		
1½	71/4	71/8	21/2	23/4	65/16	313/16	32.0		
2	9½	913/16	31/8	31/16	8	41/2	69.5		
21/2	121/4	13	41/2	31//8	$10^{27}/_{32}$	51/4	190.0		
3	121/4	13	41/2	41/2	10½	5%	190.0		
3½	15	165/16	5½	5%	13½	615/16	366.0		
4	15	165/16	5½	5%	13½	615/16	366.0		

# Conduit Body Wiring Table\* — Style of Fitting

TRADE SIZE (IN.)	LB	С	T	LL, LR, LRL
3/4	#6	#6	#6	#6
1	#4	#4	#4	#4
11/4	#2	#2	#2	#2
1½	1/0	1/0	#1	1/0
2	4/0	2/0	1/0	4/0
2½	300 kcmil	250 kcmil	2/0	300 kcmil
3	400 kcmil	250 kcmil	2/0	500 kcmil
3½	500 kcmil	350 kcmil	250 kcmil	500 kcmil
4	500 kcmil	350 kcmil	250 kcmil	500 kcmil

\*The maximum number and size of wire that can be safely pulled is based on three type-XHHW wires or equal.

# Mogul Pulling Elbow/Service Entrance Bodies

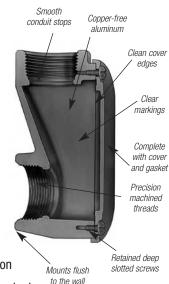
# **Mogul Pulling Elbow/Service Entrance Bodies**

#### **Applications:**

- Raintight junction for bringing electrical service into a location
- Accessible wiring chamber provides a convenient location to pull conductors and make splices

#### Features/Benefits:

- Copper-free\* aluminum provides increased corrosion resistance
- Precision-cast and machined surfaces permit safer wire pulling
- Clean cover edges provide good gasket sealing
- Precision NPT threaded hubs enable trouble-free field installation for rigid and IMC conduit
- Retained deep-slotted stainless steel cover screws for faster installation
- Clear UL, CSA and cubic content markings speed approval by inspectors



#### **Standard Materials:**

- Service Entrance Bodies: Die-cast aluminum alloy A360 with less than .004 copper content (copper-free)
- Covers ½" and ¾": Stamped aluminum alloy and stainless steel screws
- Covers 1" through 4": Die-cast aluminum alloy A360 with less than .004 copper content (copper-free) and stainless steel screws
- · Gaskets: Composition

#### Standard Finish:

Powder-coated gray



- UL Listed
- CSA Certified
- Federal Spec. W-C-586
- NEC® Article 370-5 and 370-28

# ASLB-1

ASLB-XL

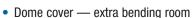
#### **Sample Specifications:**

 Service Entrance Fittings shall be die-cast copper-free\* aluminum alloy A360. All conduit stops shall be free of rough edges. Service Entrance Fittings shall be finished with aluminum lacquer. Service Entrance Fittings shall be Red\*Dot\* Catalog No. \_\_\_\_\_\_

\*Less than .004 copper content

# **Bodies with Covers and Gaskets**

Spacious, accessible wiring chamber for pulling conductors, making splices and bringing electrical service into a location.







- Smooth throats for easy wire pulling
- Extra wiring room
- Meets NEC® Article 370-28
- Ultra-high pressure die-cast aluminum
- UL Listed, CSA Certified
- Copper-free aluminum, less than .004 copper content





CAT. NO.	HUB SIZE (IN.)	COVER ONLY
MALB-3	1	MALB34CV
MALB-4	11/4	MALB34CV
MALB-5	1½	MALB-56CV
MALB-6	2	MALB-56CV
MALB-7	2½	MALB-78CV
MALB-8	3	MALB-78CV
MALB-9	3½	MALB-90CV
MALB-10	4	MALB-90CV

# **Composition Gasket**



CAT. NO.	HUB SIZE (IN.)
MGKV-4	1 or 1¼
MGKV-5	1½ or 2
MGKV-6	2½ or 3
MGKV-7	3½ or 4

# **Mogul Pulling Elbow/Service Entrance Bodies**

#### ½"-2" Bodies with Covers and Gaskets

Accessible junctions for bringing electrical service into a location.

- · Mounts flush to wall
- · Standard and extra-long configurations
- Retained deep-slotted stainless steel cover screws
- · Smooth throats for easy wire pulling
- · Ultra-high pressure die-cast aluminum
- Meets NEC® Article 370-28
- · UL Listed, CSA Certified
- Copper-free aluminum, less than .004 copper content





CAT. NO.	HUB SIZE (IN.)	COVER ONLY
ASLB-1	1/2	ASLB1CV
ASLB-2	3/4	ASLB2CV
ASLB-3	1	ASLB3CV
ASLB-4	11/4	ASLB4CV
ASLB-5	1½	ASLB5CV
ASLB-6	2	ASLB6CV

#### D-PAK® \*

CAT. NO.	HUB SIZE (IN.)	
DASLB-1	1/2	
DASLB-2	3/4	
DASLB-3	1	

# 2½"-4" Bodies with Covers and Gaskets





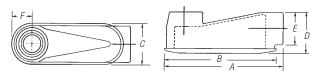
CAT. NO.	HUB SIZE (IN.)	
SALB-7	2½	
SALB-8	3	
SALB-9	31/2	
SALB-10	4	

# **Extra-Long Bodies with Covers and Gaskets**

CAT. NO.	HUB SIZE (IN.)	COVER ONLY
ASLB-XL4	1¼	ASLBXL4CV*
ASLB-XL6	2	ASLBXL6CV*

NOTE: Raintight when used with appropriate Red Dot covers.

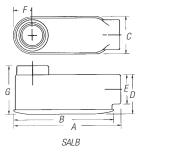
#### **ASLB and ASLB-XL**

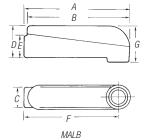


ASLB & ASLB-XL

DIMENSIONS (IN.)							
SIZE (IN.)	Α	В	С	D	E	F	CI
ASLB							
1/2	31/16	2¾	11/4	1%6	11/8	11/16	2.0
3/4	315/16	31/4	1½	13/4	1%	3/4	3.0
1	41/4	31/8	1¾	23/16	1¾	11/16	5.5
11/4	5½	51/4	23/8	3	23/16	11/4	13.0
1½	61/4	6	21/16	31/4	21/16	1½	18.8
2	6¾	6½	31/8	4	21/8	1%	38.8
ASLB-XL							
11/4	8	7½	2½	23/4	27/32	15/16	24.5
2	915/16	9¾	3%	3¾	215/16	1%	58.0

#### **SALB and MALB**





	DIMENSIONS (IN.)							
SIZE (IN.)	Α	В	C	D	E	F	G	CI
SALB								
2½	13	12%	413/16	41/2	3%	21/4	51/8	190
3	13	12%	41/2	51/4	41/8	21/16	61/16	190
3½	16½	15%	5½	61/4	51/8	23/4	7%6	366
4	16½	15%	5½	61/4	51/8	2¾	$7\frac{9}{16}$	366
MALB								
1	95/8	91/16	21/2	23/4	21/16	81/2	35/8	40
11/4	9%	91/16	21/2	23/4	21/16	81/2	3%	40
1½	$14^{17}/_{32}$	141/4	2¾	4	213/16	13	51/32	128
2	$14^{17}/_{32}$	141/4	23/4	4	213/16	13	$5\frac{7}{32}$	128
2½	2117/32	2111/32	41/2	5%	41/8	18	$7^{23}/_{32}$	398
3	$21^{17}/_{32}$	$21^{19}/_{32}$	41/2	5%	41/8	18	$7^{23}/_{32}$	398
3½	28%	2817/32	5½	6½	51/8	24	$9^{23}/_{32}$	766.7
4	28%	$28^{17}/_{32}$	5½	6½	51/8	24	$9^{23}/_{32}$	766.7

<sup>\*</sup> Cover only.

# **Service Entrance Fittings**

# **Service Entrance Fittings**





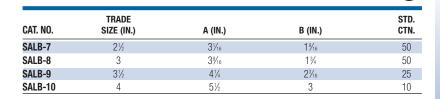
(ÎL)



CAT. NO.	TRADE Size (In.)	A (IN.)	B (IN.)	STD. CTN.
ASLB-1	1/2	31/16	19/16	50
ASLB-2	3/4	39/16	13/4	50
ASLB-3	1	41/4	23/16	25
ASLB-4	11/4	51/2	3	10
ASLB-5	1½	61/4	31/4	10
ASLB-6	2	63/4	4	5
DASLB-1	1/2	31/16	1%16	24
DASLB-2	3/4	39/16	13/4	20
DASLB-3	1	41/4	23/16	8

# Service Entrance Fittings — Standard 2½"-4"





# **Zinc Concrete Slab Inserts, Elbows and Plugs**

# **Zinc Concrete Slab Inserts, Elbows and Plugs**





#### **Applications:**

- Permits in-slab ceiling drops and floor mounts in poured concrete
- Provides flush threaded conduit hub for mounting, pulling and future access to conduit systems
- Design permits prefabrication of in-slab conduit system

#### Features/Benefits:

- Flush design leaves no broken or bent stubs for easy removal of undamaged forms
- Flush design permits simplified in-slab work
- Flush design leaves a neat, uncluttered job
- Offered in straight ES configuration for straight-through conduit runs and mounting of floor boxes in slabs over 6" thick
- Offered in ESL configuration to eliminate bending of conduit in slabs over 4" thick
- Precision-cast and machined surfaces permit safer wire pulling
- ZAMAK 3 Zinc can be embedded in concrete

#### Standard Material:

 Die-cast zinc alloy ZAMAK 3. Certified by the Certified Zinc Alloy Plan (CZAP)

#### Standard Finish:

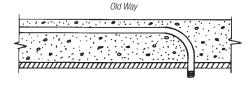
Natural

#### **Compliances:**

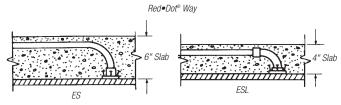
- UL Listed
- CSA Certified

#### **Sample Specifications:**

- Concrete Slab Inserts shall be die-cast Zinc Alloy\* ZAMAK 3. All conduit stops shall be coined and free of rough edges. Service Entrance Fittings shall be Red • Dot® Catalog No.
- \* Certified by the American Die Casting Institute



Conduit running in a cement slab is bent 90° to run through a hole drilled in the form. Drilling takes time and damages the form. Stripping form often damages conduit stubs. Varying length of stubs requires individual measuring and cutting of conduit drops.



Conduit running in a cement slab is attached to a 90° concrete slab insert or conduit is bent 90° and is threaded to a straight insert. Nail or screw fitting to wood or metal forms. After concrete is poured and forms stripped, conduit drops quickly into fittings from floor below. Drops are easily measured from ceiling line to switch or outlet height and cut in uniform lengths.

# Threaded Rigid/IMC Conduit Inserts

Concrete slab inserts permit in-slab ceiling drops and floor mounts in poured concrete.

- For Rigid and IMC
- Slab insert is nailed to form prior to pour
- Removable seal keeps threads cement free
- ESL eliminates:
- Bends in 4" concrete slabs
- Damage to form
- Cutting off conduit stubs
- UL Listed, CSA Certified





HUB SIZE (IN.)
1/2
3/4
1
1/2
3/4
1

# Zinc Concrete Slab Inserts, Elbows and Plugs

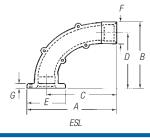
# **Elbows and Plugs**

# **Female-to-Female Aluminum Elbows**



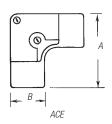
CAT. NO.	CAT. NO.	HUB SIZE (IN.)
Corner Rigid IMC	EMT	
ACE-1	BCE-1	½
ACE-2	BCE-2	3/4
Pulling Rigid IMC	EMT	
APEF-1	BPEF-1	½
APEF-2	BPEF-2	3/4

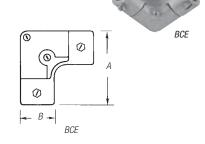
# **ESL**



	SIZE			DIM	ENSIONS	(IN.)		
CAT. NO.	(IN.)	Α	В	С	D	E	F	G
ESL-1	1/2	$4^{27}/_{32}$	345/64	$3^{29}/_{32}$	33/16	1%	11/32	1/4
ESL-2	3/4	511/16	$3^{23}/_{32}$	41/8	33/32	21/8	11/4	1/4
ESL-3	1	53/32	3¾	315/16	263/64	21/16	117/32	1/4

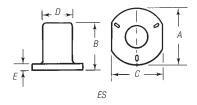
# **ACE and BCE**





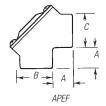
DIMENSI	ONS (IN.)	
Α	В	
2%	11/8	
221/32	15/16	
	<b>A</b> 23/8	2% 11/8

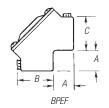
# ES



	SIZE		DI	MENSIONS (I	N.)	
CAT. NO.	(IN.)	Α	В	C	D	E
ES-1	1/2	1 19/16	1%	123/32	1 1/32	1/4
ES-2	3/4	211/64	1%	1 <sup>31</sup> / <sub>32</sub>	11/4	1/4
ES-3	1	21/16	2	25/16	1 17/32	1/4

# **APEF and BPEF**







SIZE	DIMENSIONS (IN.)				
(IN.)	Α	В	С		
1/2	11/16	7/32	11/8		
3/4	13/16	9/16	1 23/64		

# Thomas & Betts ARIGAN Certificates of Compliance are now available online for the American Recovery and Reinvestment Act of 2009. ★ Determine whether a T&B product meets the Buy American requirements of the ARRA. There are three ways to search for compliance information: 1. Enter a catalog number 2. Copy and paste a list of catalog numbers 3. Upload an entire spreadsheet of catalog numbers rint a Certificate of Compliance on the spot! Three easy steps to access the site: 1. Go to www.tnb.com 2. Click the Electrical World icon 3. Click the "ARRA Stimulus" link from the "Subject Index" menu

